


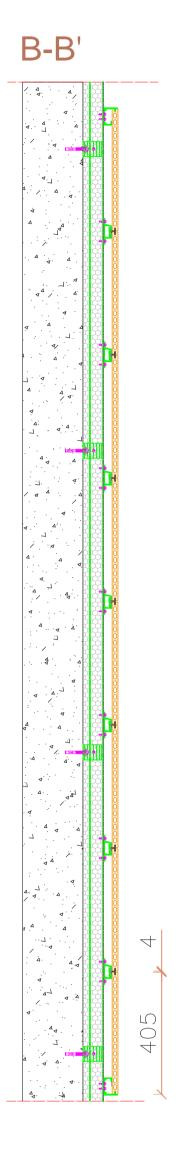


BEARING WALL INSTALLATION HORIZONTAL CONFIGURATION

FRONTEK STANDARD MODULE.

800





FOR INFORMATION

COPYRIGHT

These designs, details and/or specifications and the Copyright Therein, remain the property of

Frontek Australia.

and shall not be divulged in any form whatsoever without written permission of **Frontek Australia.**

All fixings sizes and types to be engineered by constructors

DRAWING DESCRIPTION STANDARD MODULE

SYSTEM HORIZONTAL CONFIGURATION

DRAWN BY

FIRST DRAWN DATE 29/01/2018

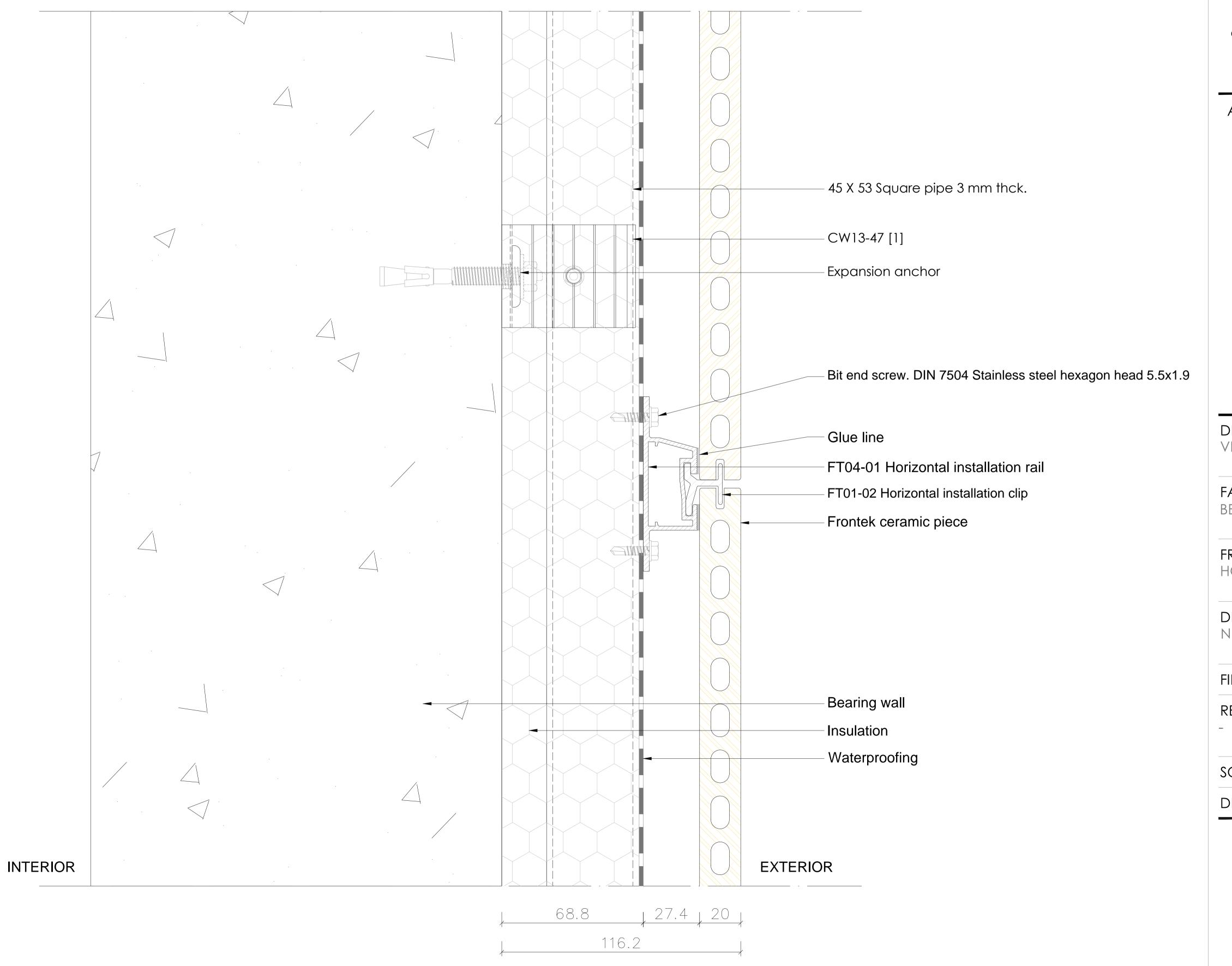
REVIEWED BY

SCALE 1/250 SIZE A3

DRAWING NO. V100



VERTICAL SECTION.



FOR INFORMATION

COPYRIGHT

These designs, details and/or specifications and the Copyright Therein, remain the property of

Frontek Australia.

and shall not be divulged in any form whatsoever without written permission of **Frontek Australia.**

All fixings sizes and types to be engineered by constructors

DRAWING DESCRIPTION

VERTICAL SECTION

FACADE TYPE BEARING WALL

FRONTEK SYSTEM HORIZONTAL CONFIGURATION

DRAWN BY

NURIA CASTRO

FIRST DRAWN DATE 14/05/2018

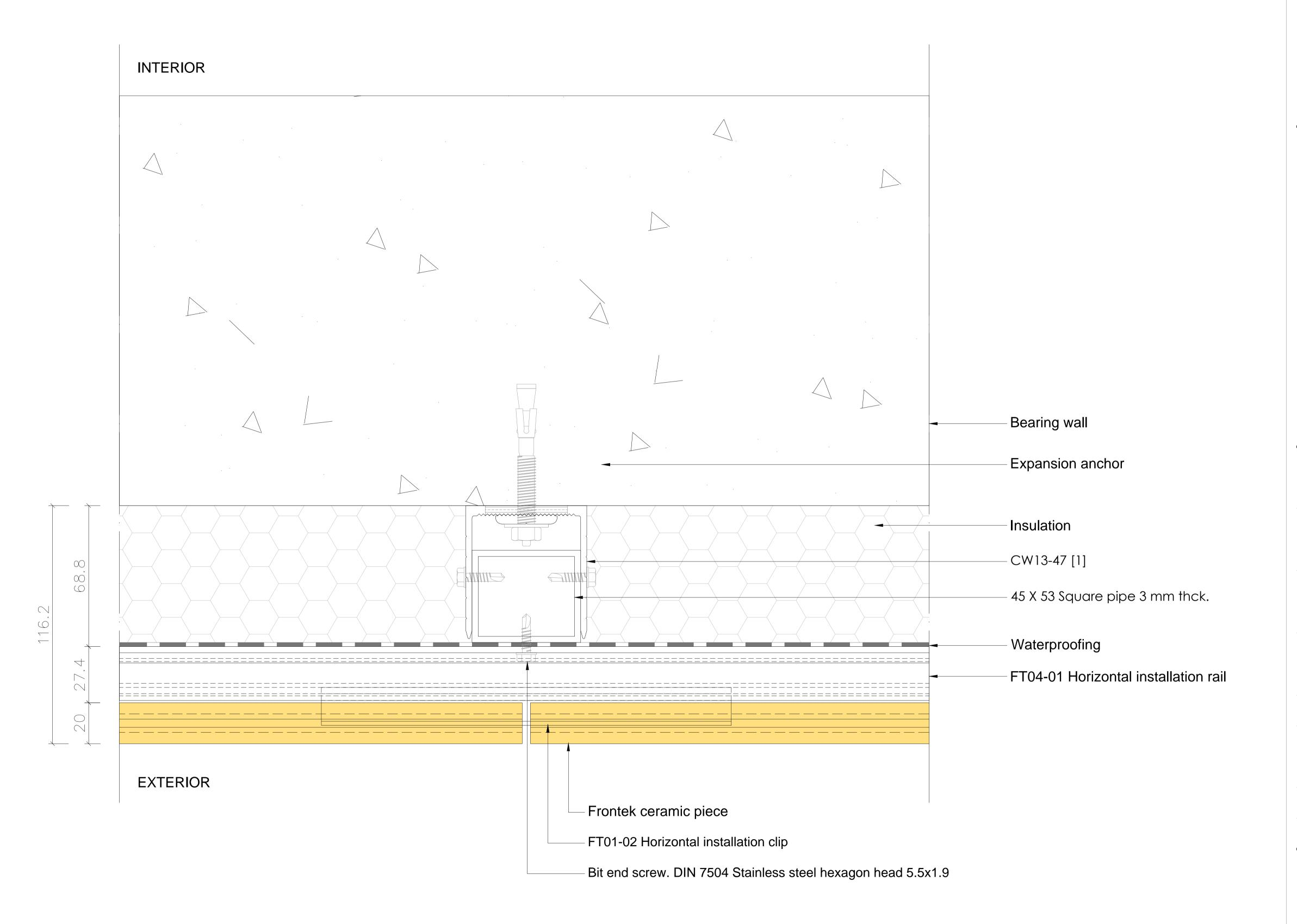
REVIEWED BY

SCALE 1/20 SIZE A3

DRAWING NO. D001



HORIZONTAL SECTION.



FOR INFORMATION

COPYRIGHT

These designs, details and/or specifications and the Copyright Therein, remain the property of

Frontek Australia.

and shall not be divulged in any form whatsoever without written permission of **Frontek Australia.**

All fixings sizes and types to be engineered by constructors

DRAWING DESCRIPTION

HORIZONTAL SECTION

FACADE TYPE BEARING WALL

FRONTEK SYSTEM

HORIZONTAL CONFIGURATION

DRAWN BY NURIA CASTRO

FIRST DRAWN DATE 14/05/2018

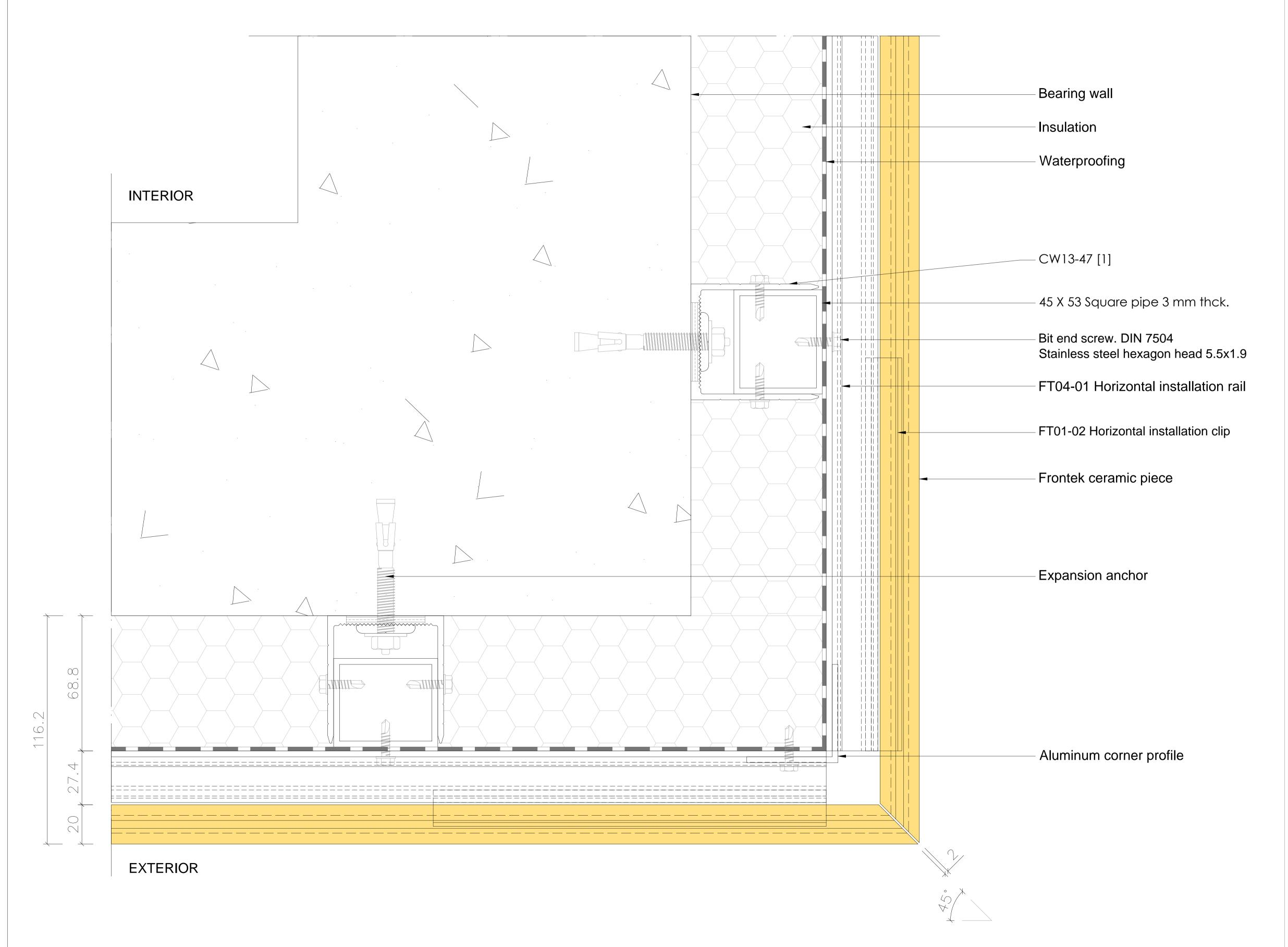
REVIEWED BY

SCALE 1/20 SIZE A3

DRAWING NO. D002



HORIZONTAL SECTION. OUTSIDE CORNER.



FOR INFORMATION

COPYRIGHT

These designs, details and/or specifications and the Copyright Therein, remain the property of

Frontek Australia.

and shall not be divulged in any form whatsoever without written permission of **Frontek Australia.**

All fixings sizes and types to be engineered by constructors

DRAWING DESCRIPTION HORIZONTAL SECTION OUTSIDE CORNER

FACADE TYPE BEARING WALL

FRONTEK SYSTEM HORIZONTAL CONFIGURATION

DRAWN BY NURIA CASTRO

FIRST DRAWN DATE 14/05/2018

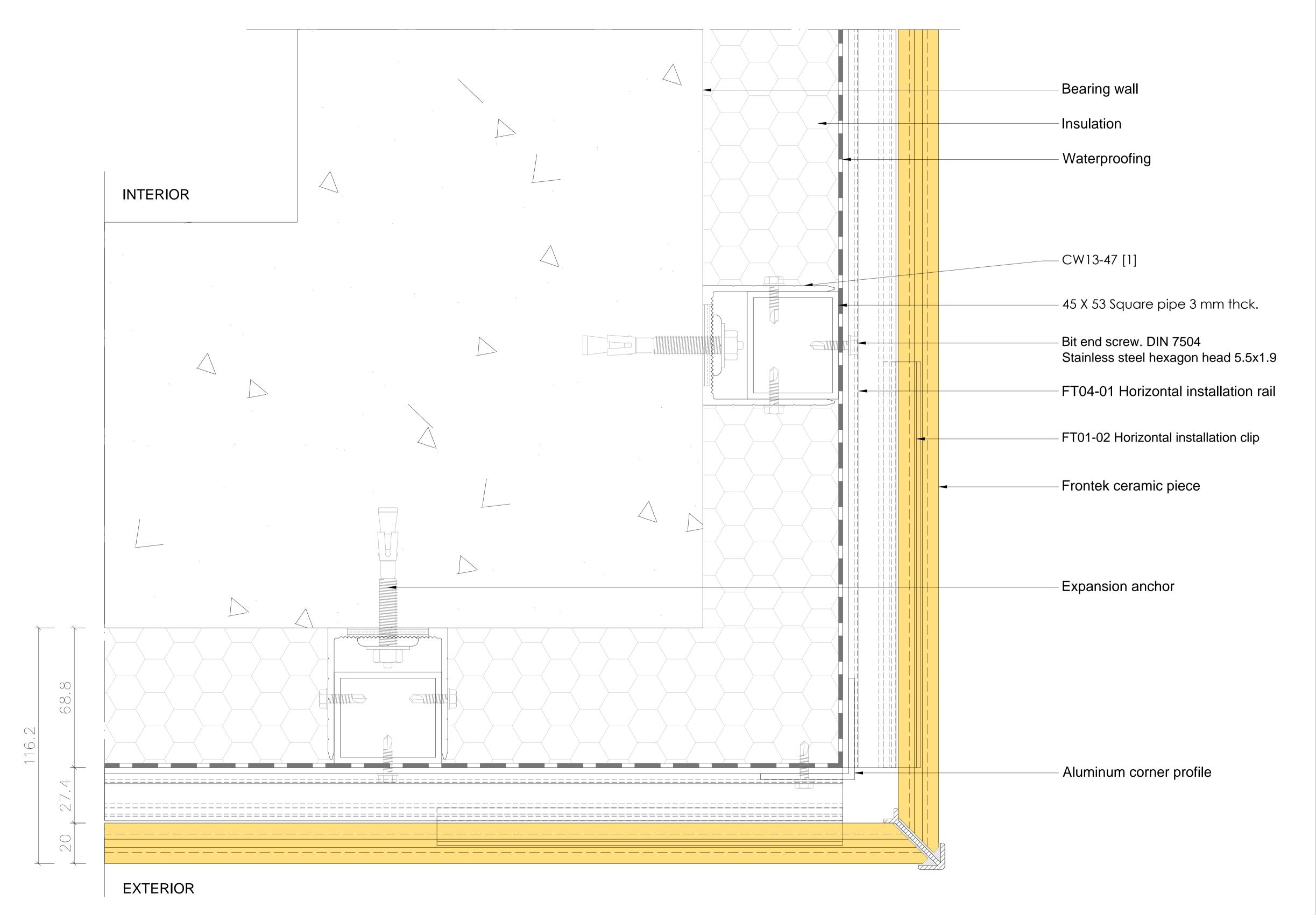
REVIEWED BY

SCALE 1/20 SIZE A3

DRAWING NO. D003



HORIZONTAL SECTION. OUTSIDE CORNER.



FOR INFORMATION

COPYRIGHT

These designs, details and/or specifications and the Copyright Therein, remain the property of

Frontek Australia.

and shall not be divulged in any form whatsoever without written permission of **Frontek Australia.**

All fixings sizes and types to be engineered by constructors

DRAWING DESCRIPTION HORIZONTAL SECTION

FACADE TYPE BEARING WALL

FRONTEK SYSTEM HORIZONTAL CONFIGURATION

DRAWN BY NURIA CASTRO

FIRST DRAWN DATE 14/05/2018

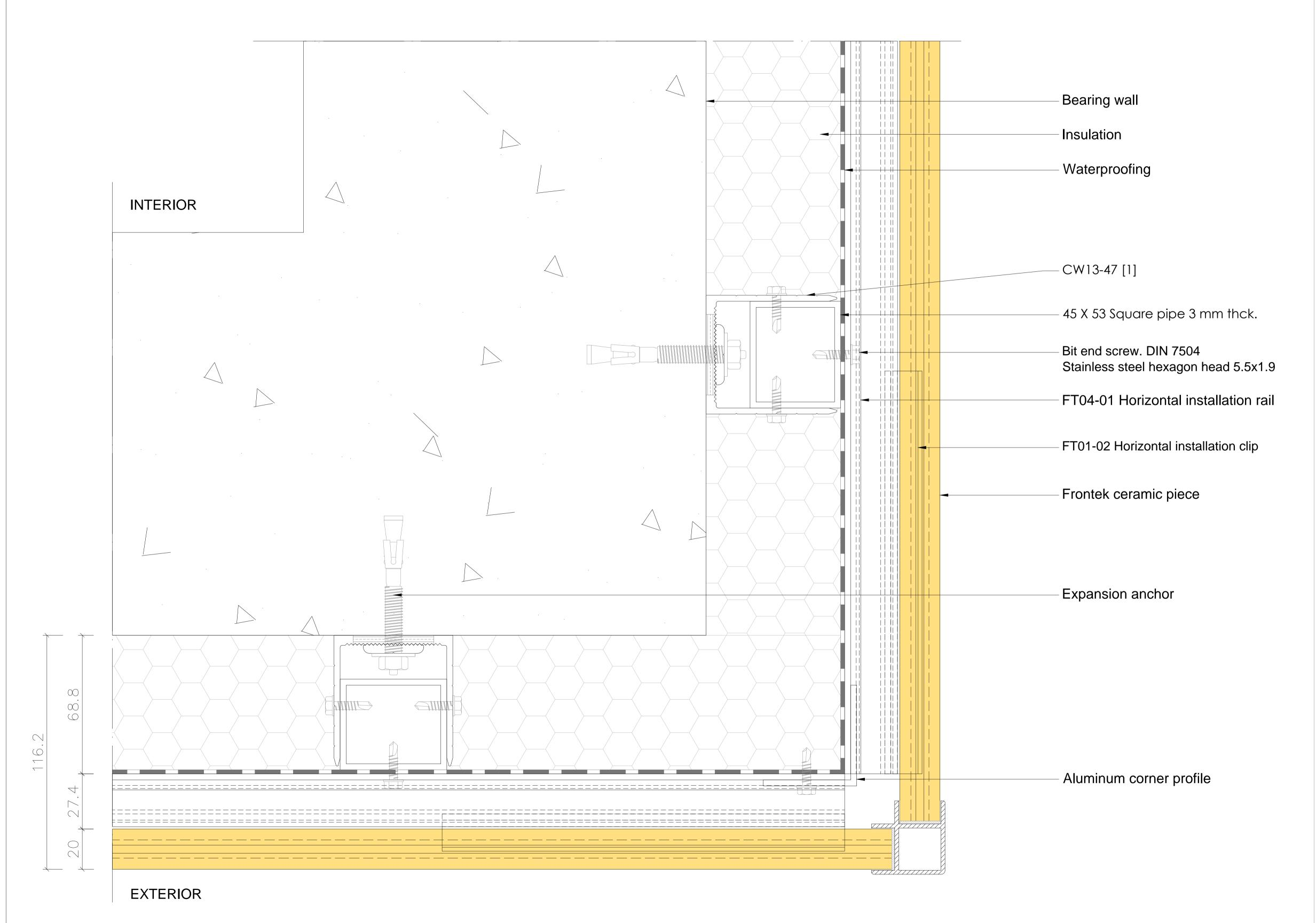
REVIEWED BY

SCALE 1/20 SIZE A3

DRAWING NO. D004



HORIZONTAL SECTION. OUTSIDE CORNER.



FOR INFORMATION

COPYRIGHT

These designs, details and/or specifications and the Copyright Therein, remain the property of

Frontek Australia.

and shall not be divulged in any form whatsoever without written permission of **Frontek Australia.**

All fixings sizes and types to be engineered by constructors

DRAWING DESCRIPTION HORIZONTAL SECTION

FACADE TYPE BEARING WALL

FRONTEK SYSTEM HORIZONTAL CONFIGURATION

DRAWN BY NURIA CASTRO


FIRST DRAWN DATE 14/05/2018

REVIEWED BY

SCALE 1/20 SIZE A3

DRAWING NO. D005





FOR INFORMATION

COPYRIGHT

These designs, details and/or specifications and the Copyright Therein, remain the property of

Frontek Australia.

and shall not be divulged in any form whatsoever without written permission of Frontek Australia.

All fixings sizes and types to be engineered by constructors

DRAWING DESCRIPTION HORIZONTAL SECTION

FACADE TYPE

FRONTEK SYSTEM HORIZONTAL CONFIGURATION

NURIA CASTRO

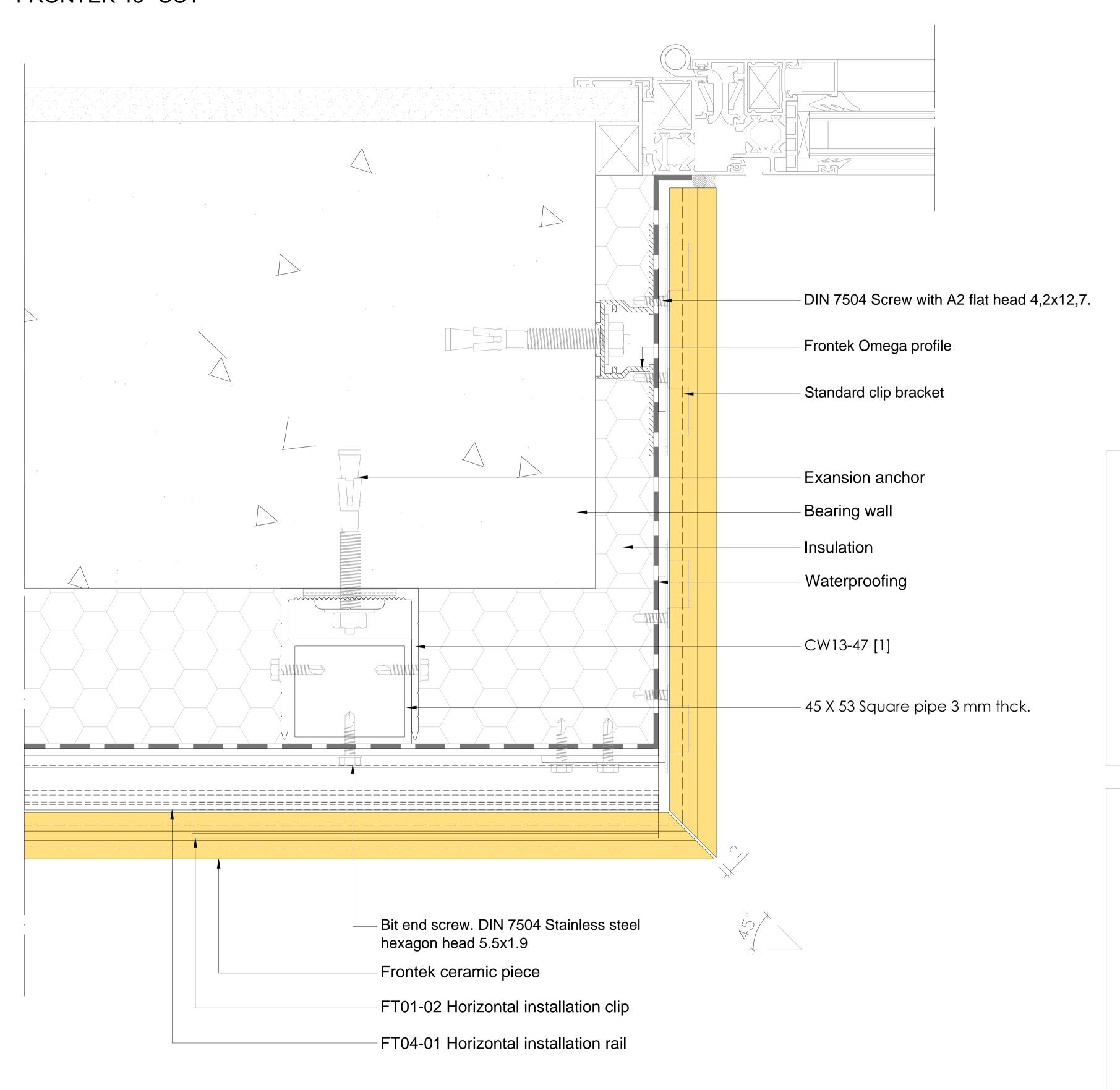
FIRST DRAWN DATE 14/05/2018

SIZE A3

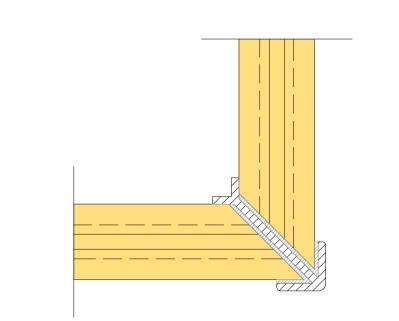
DRAWING NO. D006



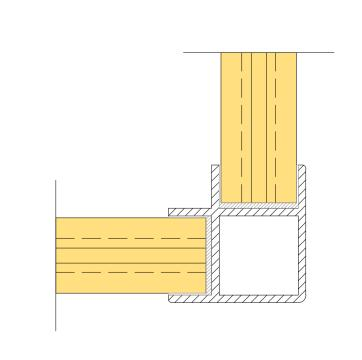
HORIZONTAL SECTION. WINDOW FRONTEK 45° CUT



Narrow aluminium section for corner with sealant



Wide aluminium section for corner with sealant



FOR INFORMATION

COPYRIGHT

These designs, details and/or specifications and the Copyright Therein, remain the property of

Frontek Australia.

and shall not be divulged in any form whatsoever without written permission of **Frontek Australia.**

All fixings sizes and types to be engineered by constructors

DRAWING DESCRIPTION HORIZONTAL SECTION

FACADE TYPE BEARING WALL

FRONTEK SYSTEM
HORIZONTAL CONFIGURATION

DRAWN BY NURIA CASTRO

FIRST DRAWN DATE 14/05/2018

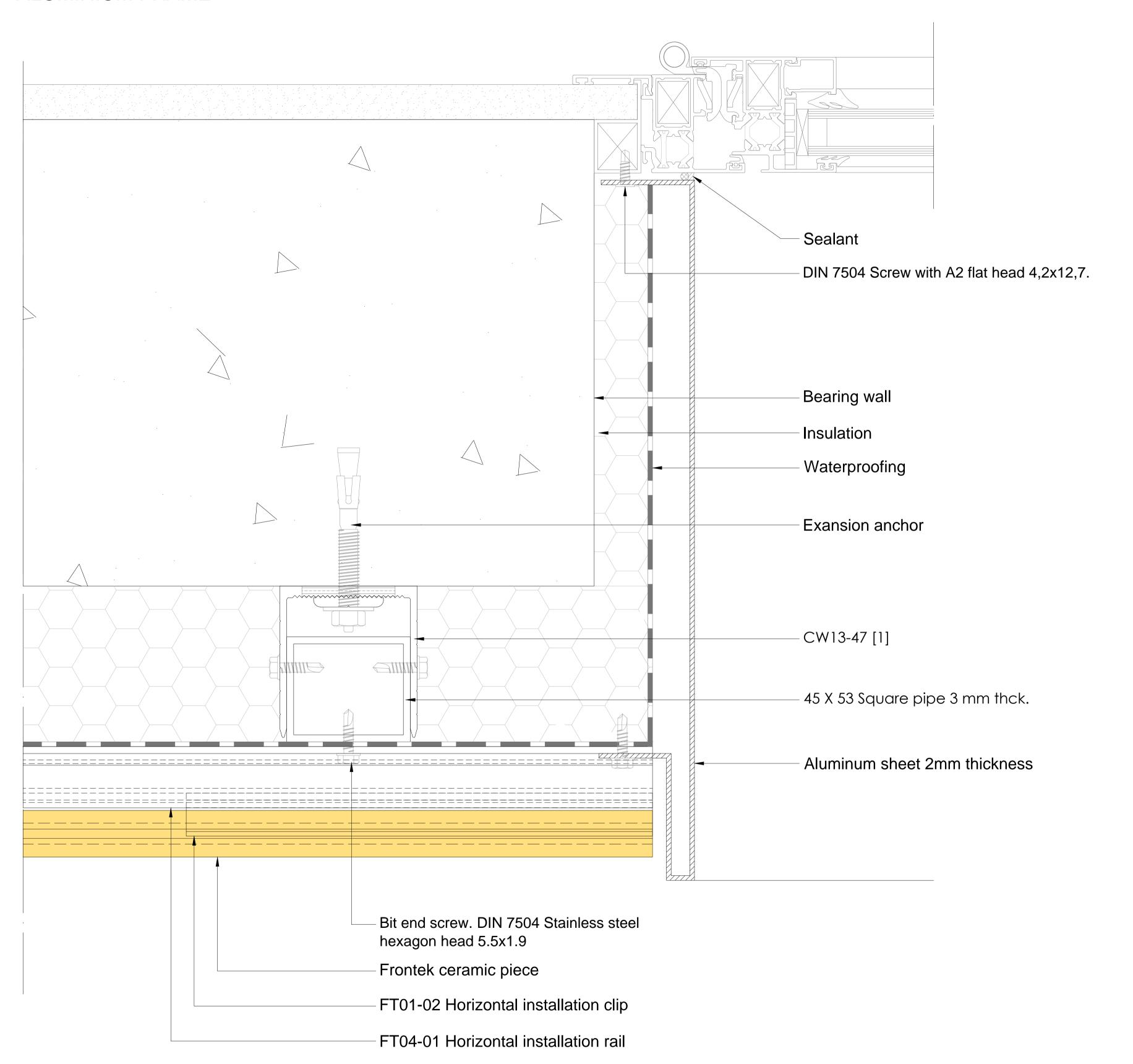
REVIEWED BY

SCALE 1/20 SIZE A3

DRAWING NO. D007



HORIZONTAL SECTION. WINDOW ALUMINIUM FRAME



FOR INFORMATION

COPYRIGHT

These designs, details and/or specifications and the Copyright Therein, remain the property of

Frontek Australia.

and shall not be divulged in any form whatsoever without written permission of **Frontek Australia.**

All fixings sizes and types to be engineered by constructors

DRAWING DESCRIPTION HORIZONTAL SECTION

FACADE TYPE BEARING WALL

FRONTEK SYSTEM
HORIZONTAL CONFIGURATION

DRAWN BY NURIA CASTRO

FIRST DRAWN DATE 14/05/2018

REVIEWED BY

SCALE 1/20 SIZE A3

DRAWING NO. D008

