



92 MM STUD WALL INSTALLATION HORIZONTAL CONFIGURATION

Horizontal Configuration stud WALL STANDARD MODULE

FOR INFORMATION

COPYRIGHT

These designs, details and/or specifications and the Copyright Therein, remain the property of

Frontek Australia.

and shall not be divulged in any form whatsoever without written permission of **Frontek Australia.**

All fixings sizes and types to be engineered by constructors

DRAWING DESCRIPTION STANDARD MODULE

FACADE TYPE
92 MM STUD WALL

FRONTEK SYSTEM
HORIZONTAL CONFIGURATION

DRAWN BY BEATRIZ QUINTANA

FIRST DRAWN DATE 16/05/2018

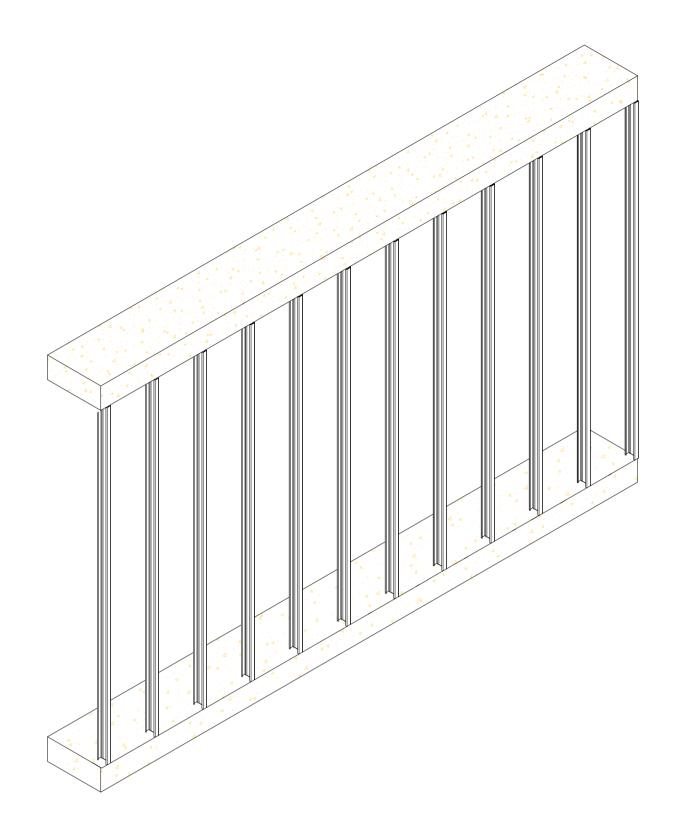
REVIEWED BY

SCALE 1/150 SIZE A3

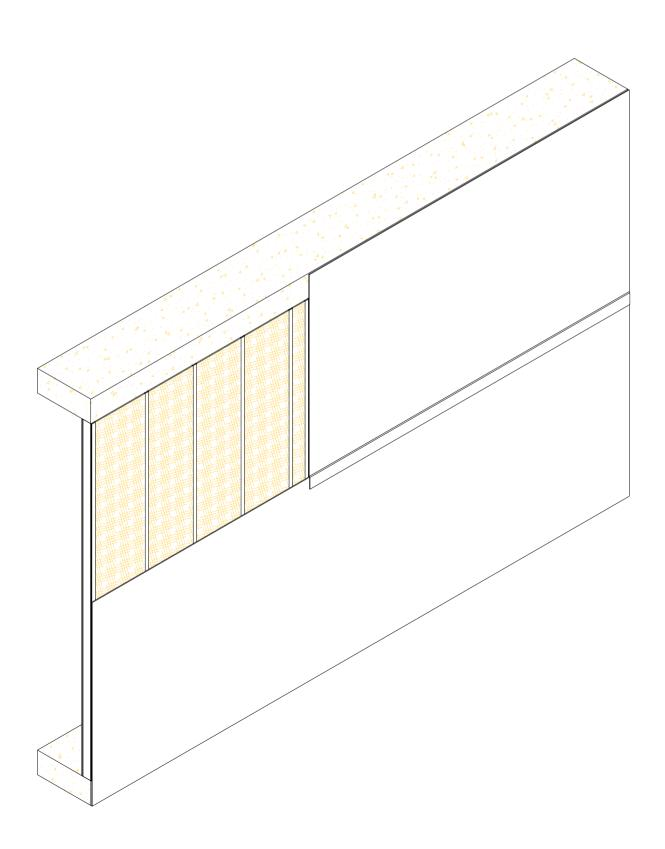
DRAWING NO. V100



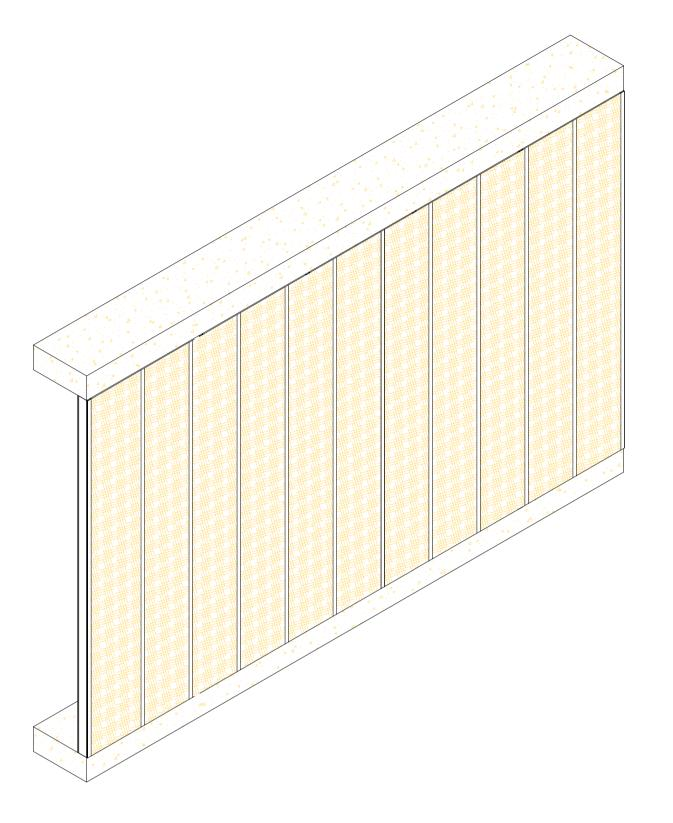
ASSEMBLING PROCESS



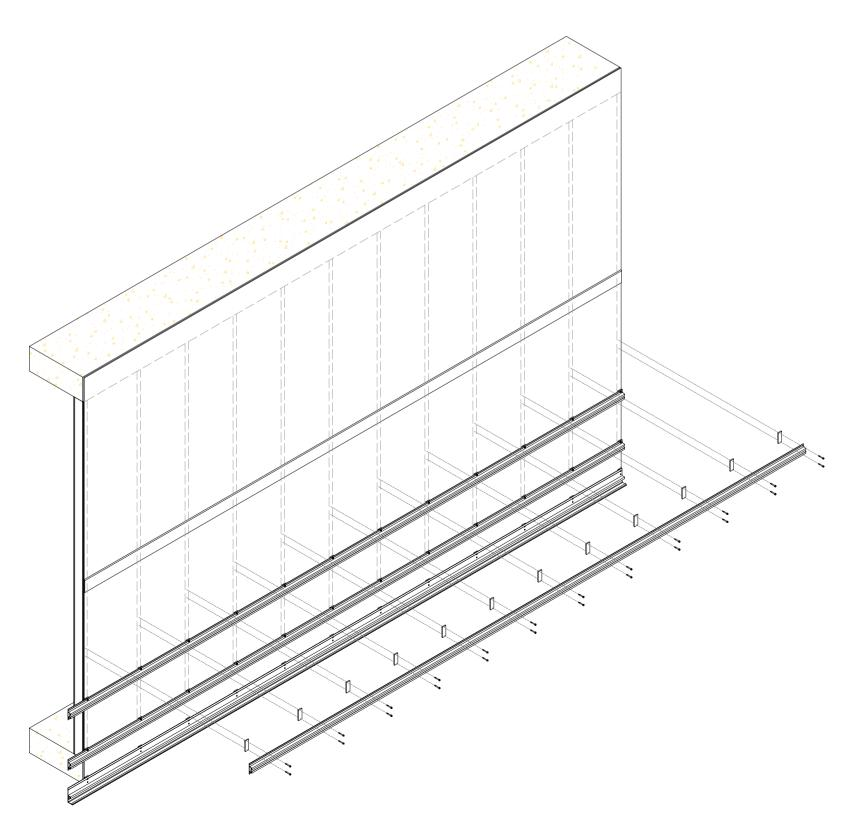
1. WALL STUDS



3. ENGINEREED BACKPAN



2. WALL INSULATION



4. FRONTEK FT04-01 [1] HORIZONTAL INSTALLATION RAIL

FOR INFORMATION

COPYRIGHT

These designs, details and/or specifications and the Copyright Therein, remain the property of

Frontek Australia.

and shall not be divulged in any form whatsoever without written permission of **Frontek Australia.**

All fixings sizes and types to be engineered by constructors

DRAWING DESCRIPTION

ASSEMBLING PROCESS

FACADE TYPE 92 MM STUD WALL

FRONTEK SYSTEM HORIZONTAL CONFIGURATION

DRAWN BY BEATRIZ QUINTANA

FIRST DRAWN DATE 16/05/2018

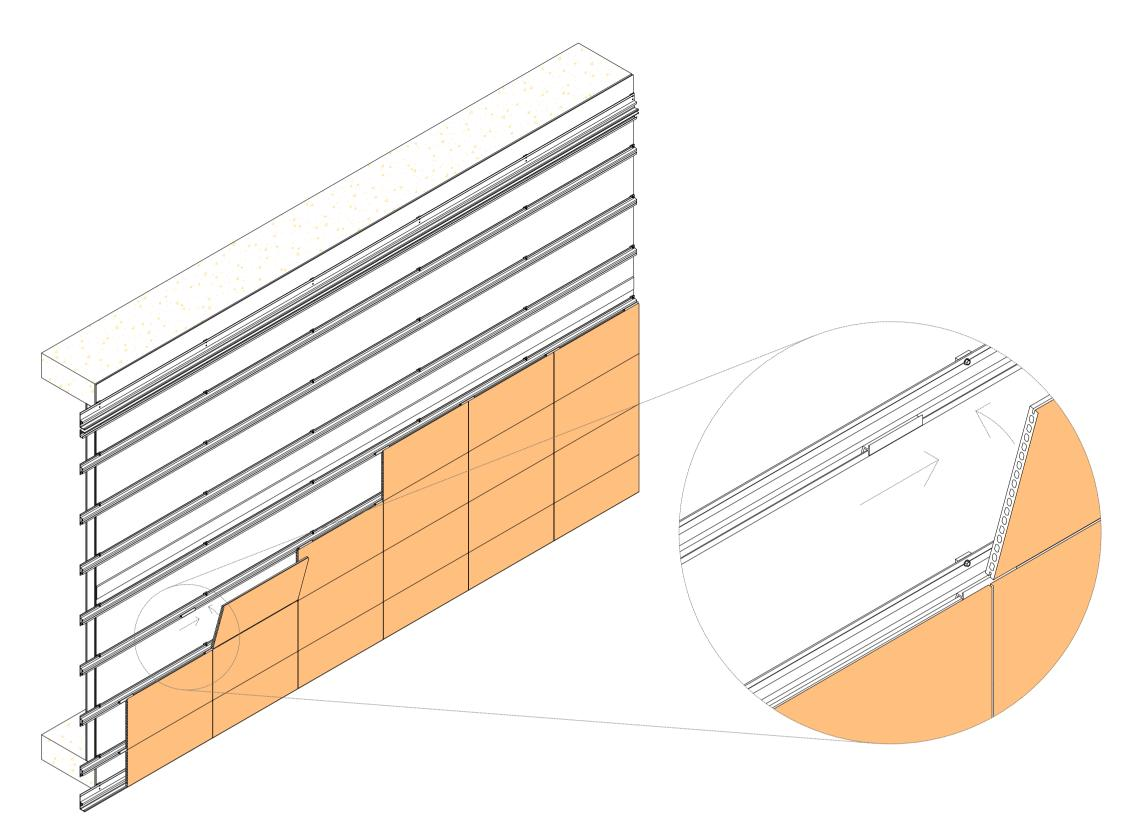
REVIEWED BY

SCALE 1/20 SIZE A3

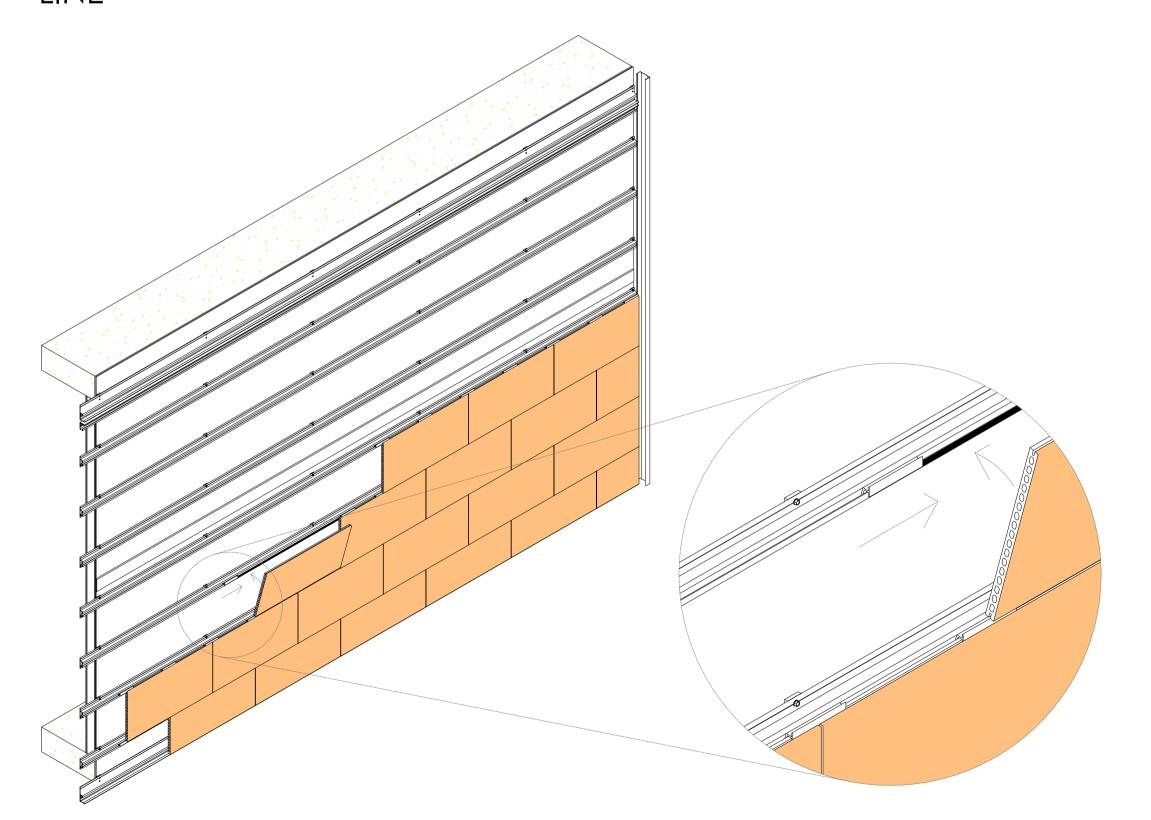
DRAWING NO. V101



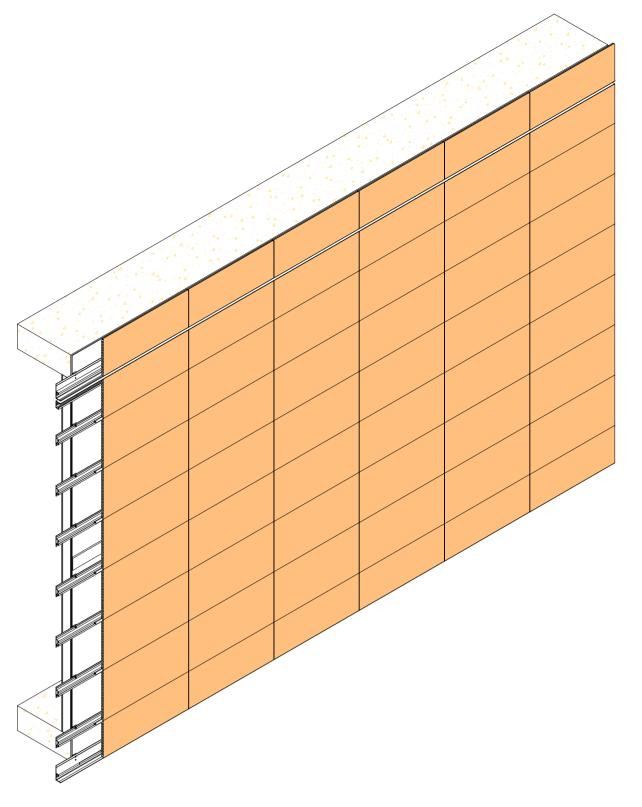
ASSEMBLING PROCESS



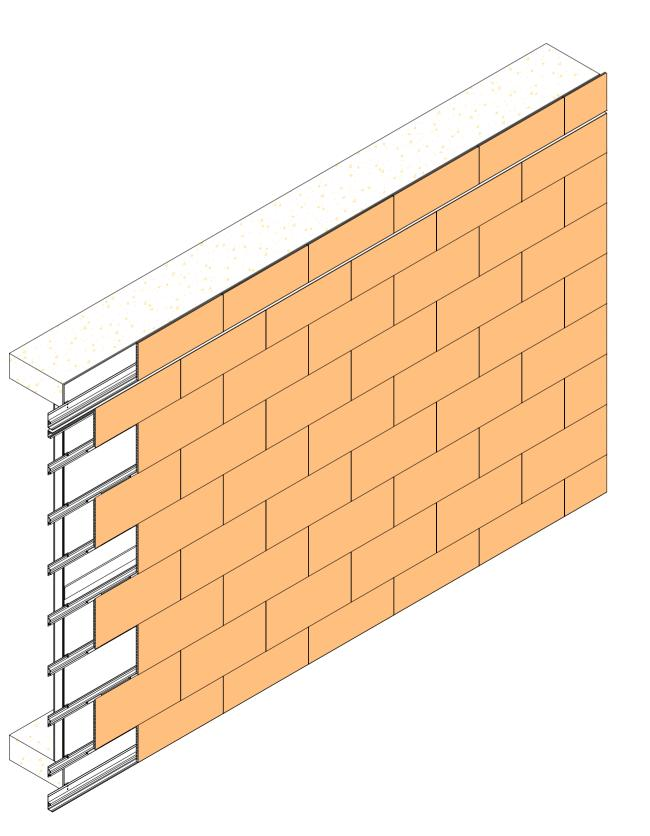
5A. HORIZONTAL NET PATTERN
CONFIGURATION: FT01-02 [1] CLIPS AND GLUE
LINE



5B. HORIZONTAL BRICK PATTERN CONFIGURATION: FT01-02 [1] CLIPS AND GLUE LINE



6A. HORIZONTAL NET PATTERN CONFIGURATION



6B. HORIZONTAL BRICK PATTERN CONFIGURATION

FOR INFORMATION

COPYRIGHT

These designs, details and/or specifications and the Copyright Therein, remain the property of

Frontek Australia.

and shall not be divulged in any form whatsoever without written permission of **Frontek Australia.**

All fixings sizes and types to be engineered by constructors

DRAWING DESCRIPTION

ASSEMBLING PROCESS

FACADE TYPE 92 MM STUD WALL

FRONTEK SYSTEM

HORIZONTAL CONFIGURATION

DRAWN BY

BEATRIZ QUINTANA

FIRST DRAWN DATE 16/05/2018

SIZE A3

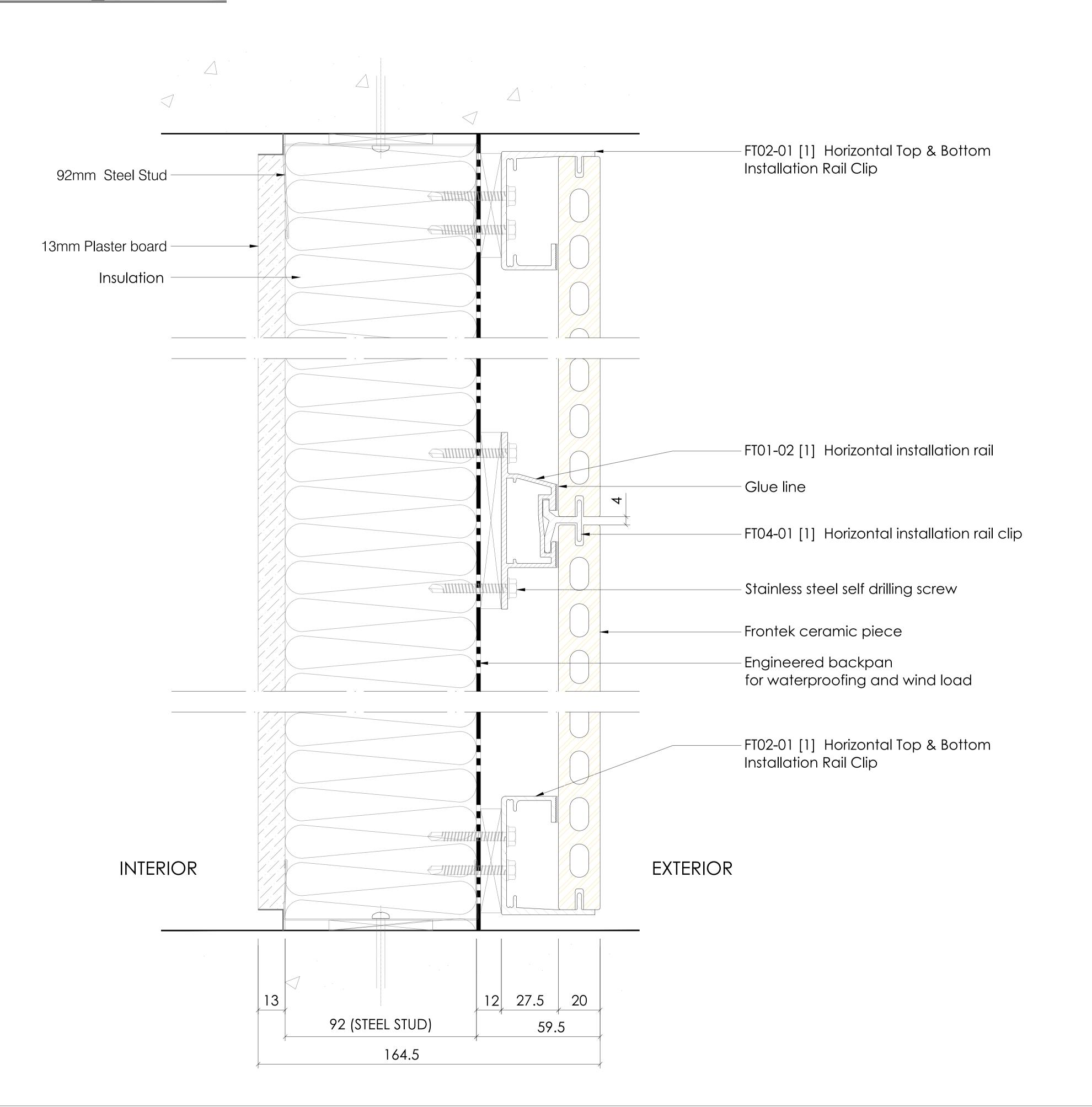
REVIEWED BY

SCALE 1/20

DRAWING NO. V102



VERTICAL SECTION



FOR INFORMATION

COPYRIGHT

These designs, details and/or specifications and the Copyright Therein, remain the property of

Frontek Australia.

and shall not be divulged in any form whatsoever without written permission of **Frontek Australia.**

All fixings sizes and types to be engineered by constructors

DRAWING DESCRIPTION VERTICAL SECTION

FACADE TYPE
92 MM STUD WALL

FRONTEK SYSTEM
HORIZONTAL CONFIGURATION

DRAWN BY BEATRIZ QUINTANA

FIRST DRAWN DATE 16/05/2018

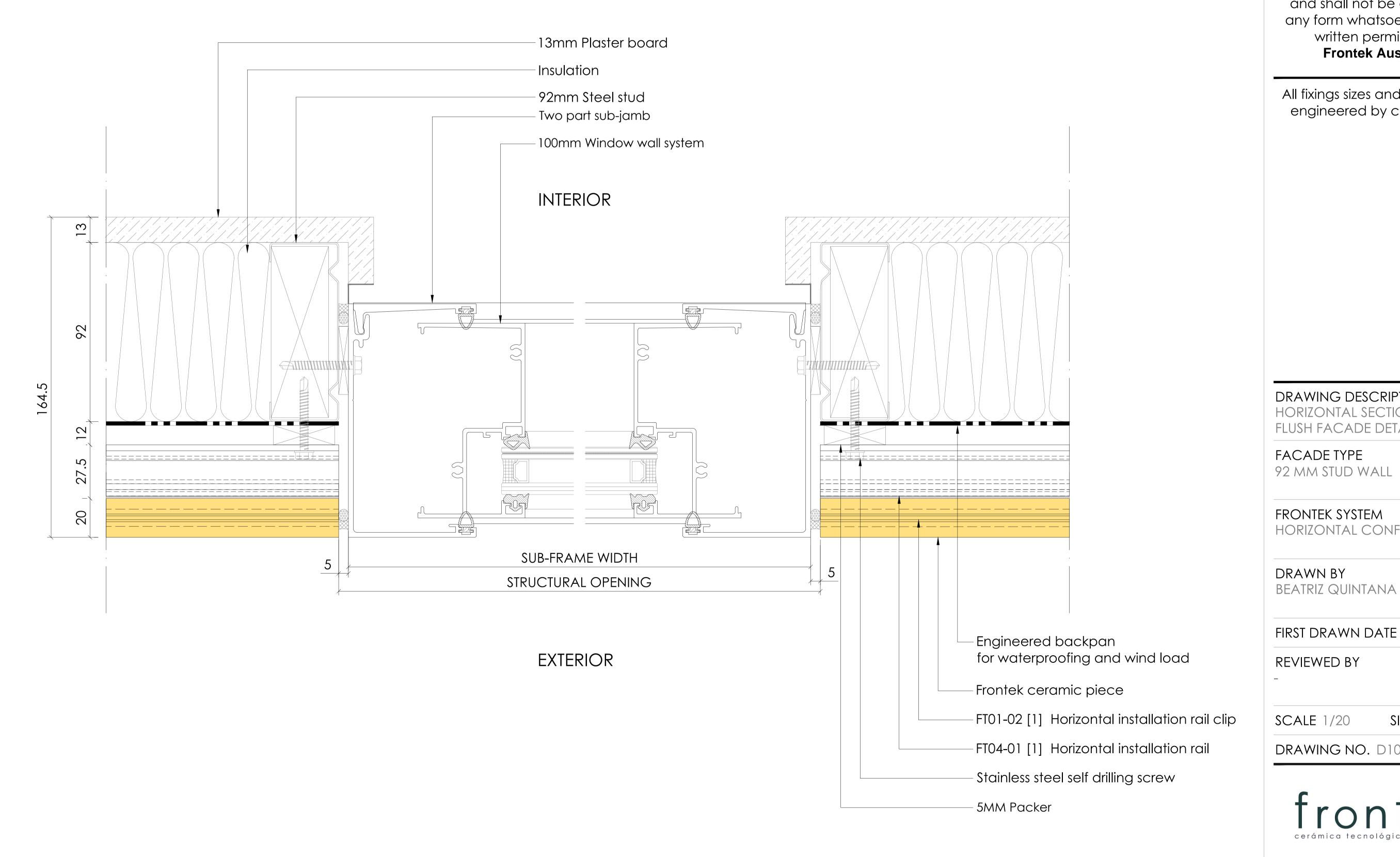
REVIEWED BY

SCALE 1/20 SIZE A3

DRAWING NO. D101



HORIZONTAL SECTION. FLUSH FACADE DETAIL



FOR INFORMATION

COPYRIGHT

These designs, details and/or specifications and the Copyright Therein, remain the property of

Frontek Australia.

and shall not be divulged in any form whatsoever without written permission of Frontek Australia.

All fixings sizes and types to be engineered by constructors

DRAWING DESCRIPTION HORIZONTAL SECTION FLUSH FACADE DETAIL

FACADE TYPE 92 MM STUD WALL

FRONTEK SYSTEM HORIZONTAL CONFIGURATION

DRAWN BY

FIRST DRAWN DATE 16/05/2018

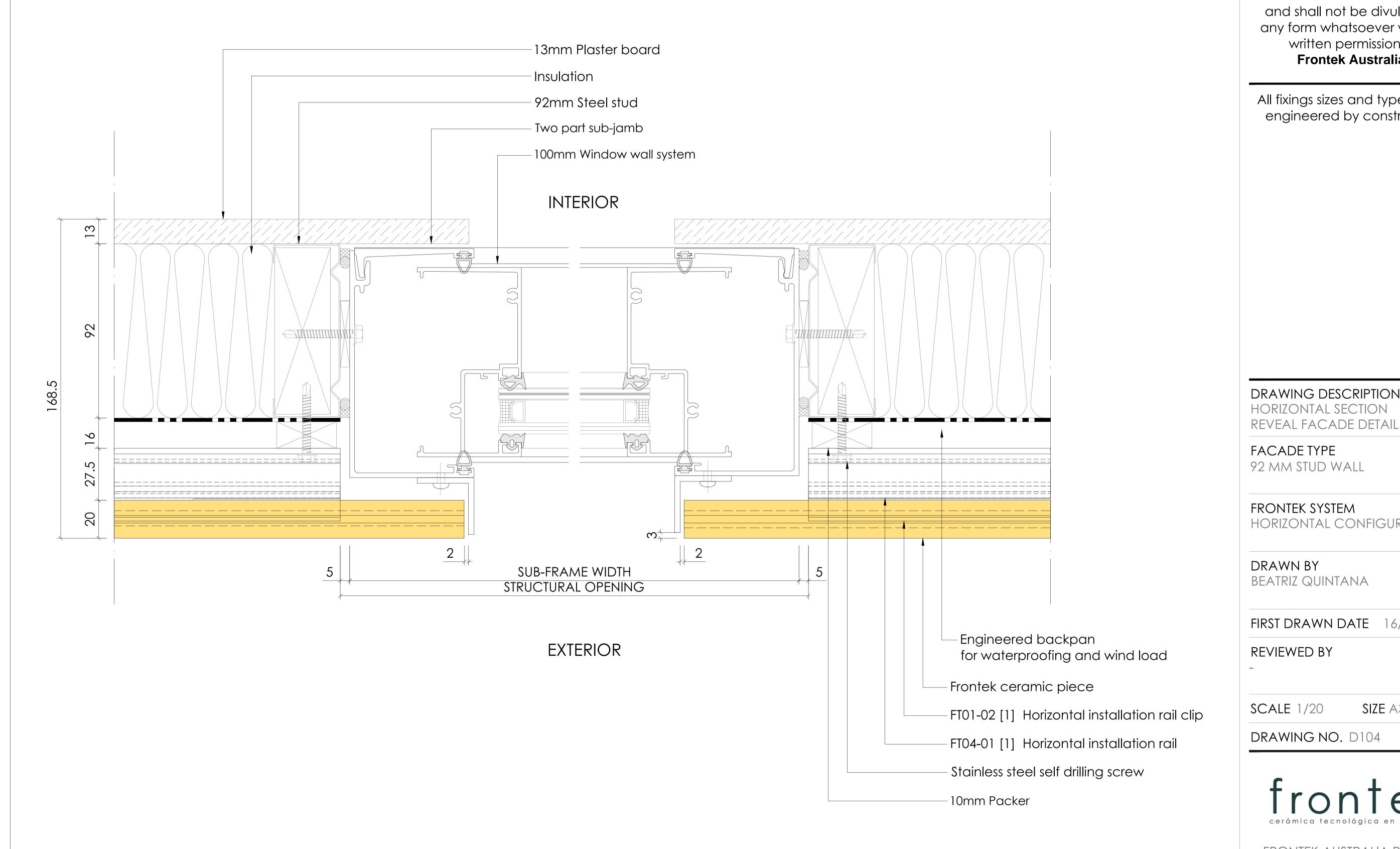
REVIEWED BY

SIZE A3 SCALE 1/20

DRAWING NO. D103



HORIZONTAL SECTION. REVEAL FACADE DETAIL



FOR INFORMATION

COPYRIGHT

These designs, details and/or specifications and the Copyright Therein, remain the property of

Frontek Australia.

and shall not be divulged in any form whatsoever without written permission of Frontek Australia.

All fixings sizes and types to be engineered by constructors

DRAWING DESCRIPTION HORIZONTAL SECTION

FACADE TYPE

92 MM STUD WALL

FRONTEK SYSTEM HORIZONTAL CONFIGURATION

DRAWN BY BEATRIZ QUINTANA

FIRST DRAWN DATE 16/05/2018

REVIEWED BY

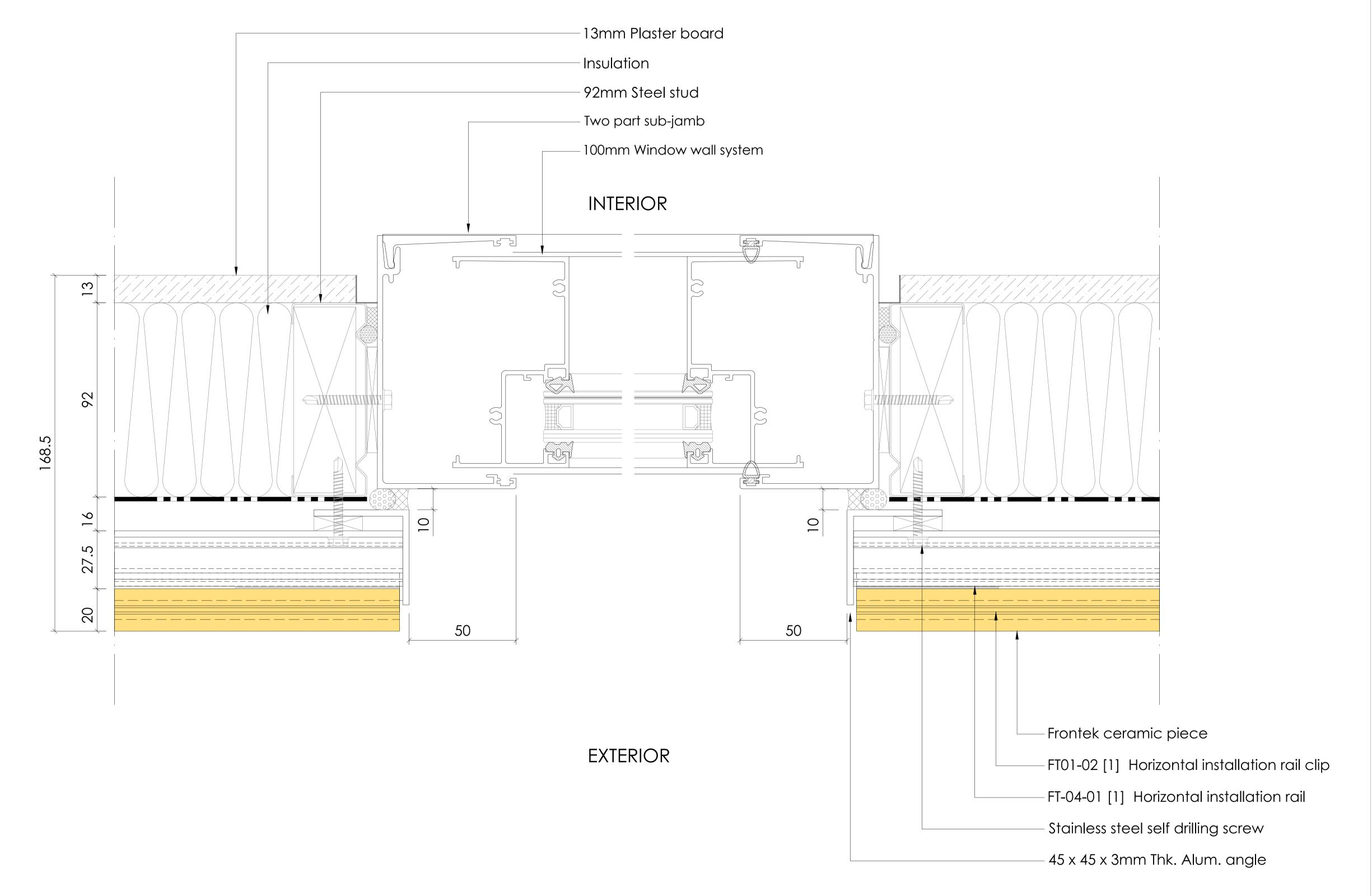
SIZE A3 SCALE 1/20

DRAWING NO. D104



HORIZONTAL SECTION.

REVEAL FACADE DETAIL



FOR INFORMATION

COPYRIGHT

These designs, details and/or specifications and the Copyright Therein, remain the property of

Frontek Australia.

and shall not be divulged in any form whatsoever without written permission of **Frontek Australia.**

All fixings sizes and types to be engineered by constructors

DRAWING DESCRIPTION HORIZONTAL SECTION

REVEAL FACADE DETAIL

FACADE TYPE

92 MM STUD WALL

FRONTEK SYSTEM HORIZONTAL CONFIGURATION

DRAWN BY BEATRIZ QUINTANA

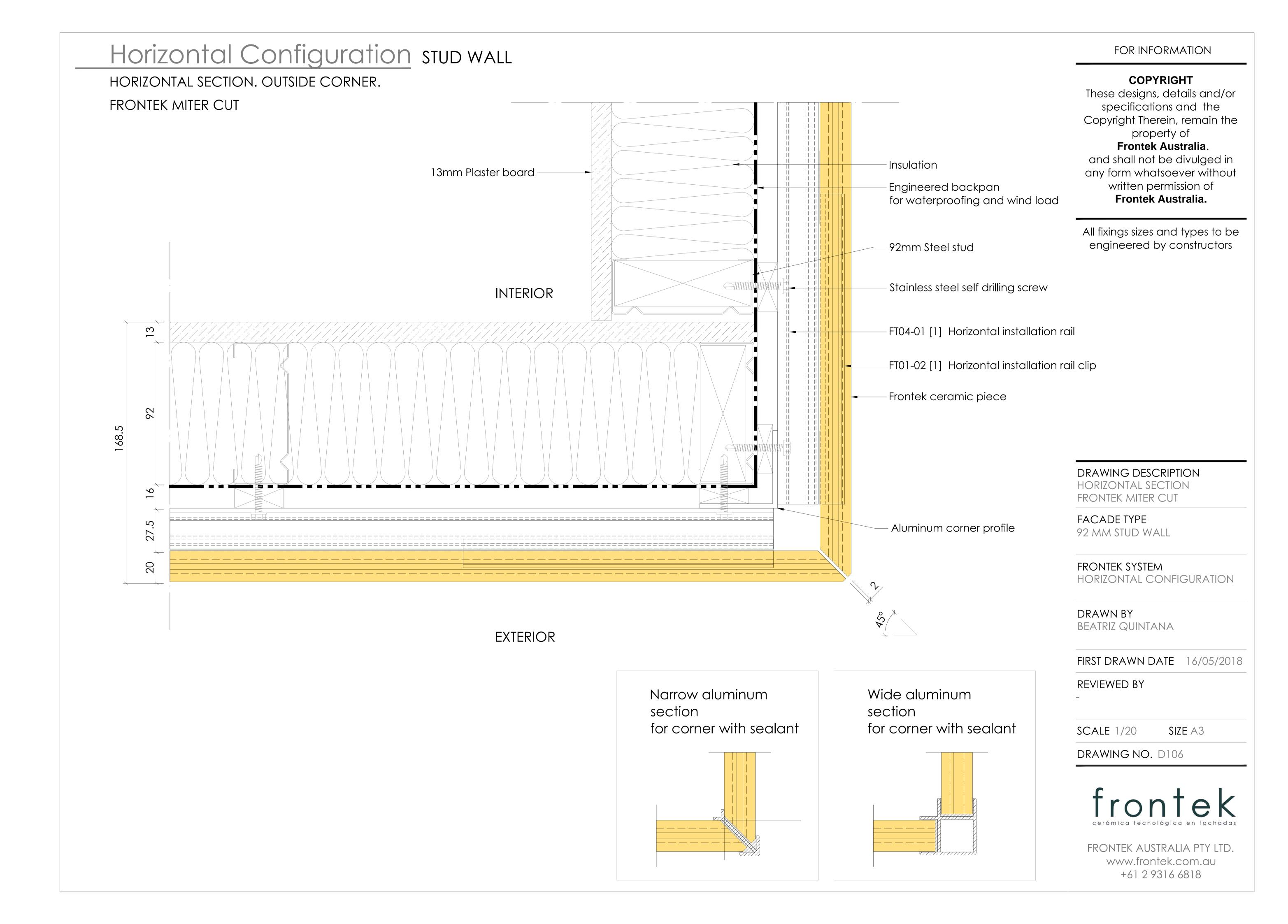
FIRST DRAWN DATE 16/05/2018

REVIEWED BY

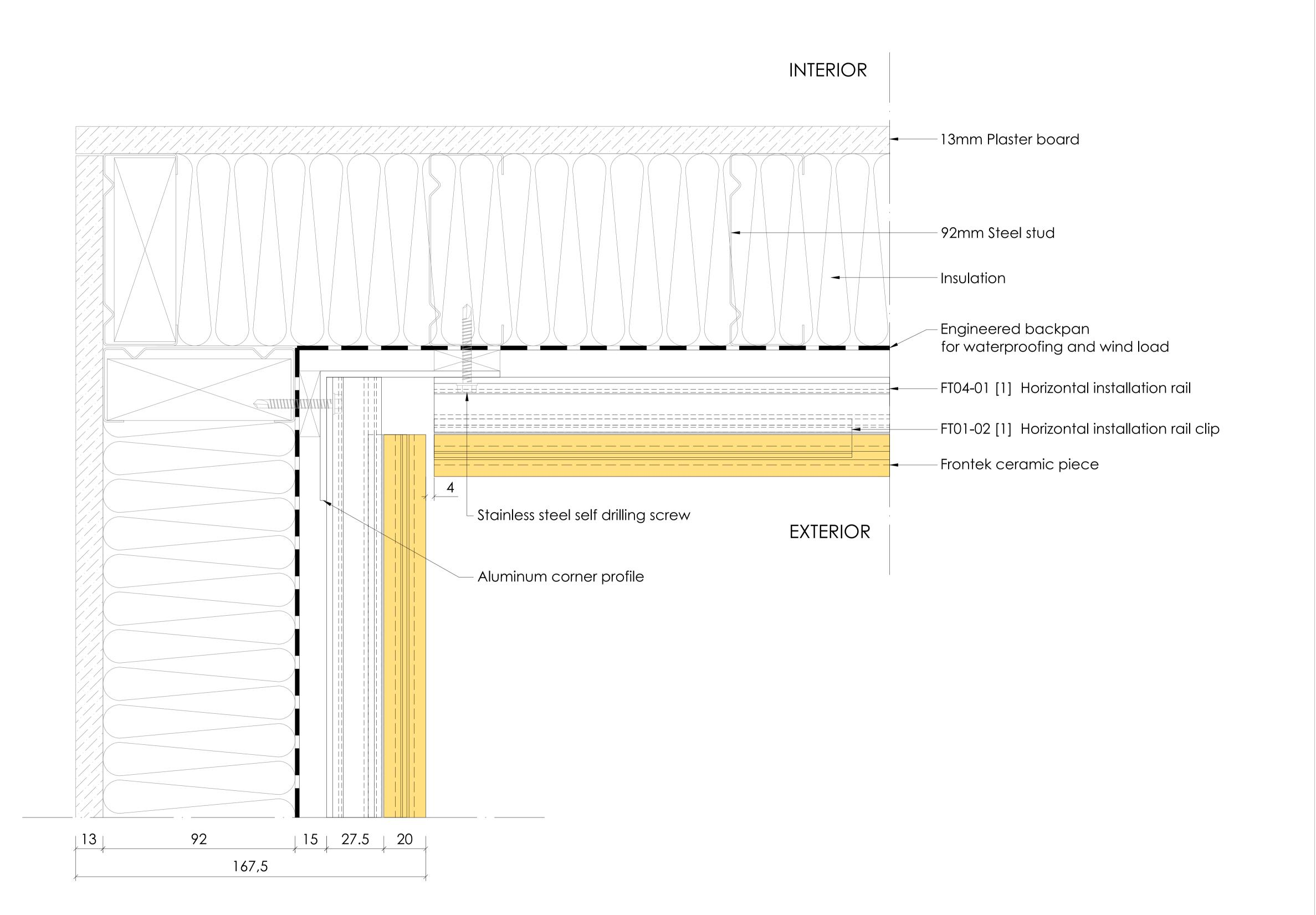
SCALE 1/20 SIZE A3

DRAWING NO. D105





HORIZONTAL SECTION. INTERIOR CORNER.



FOR INFORMATION

COPYRIGHT

These designs, details and/or specifications and the Copyright Therein, remain the property of

Frontek Australia.

and shall not be divulged in any form whatsoever without written permission of **Frontek Australia.**

All fixings sizes and types to be engineered by constructors

DRAWING DESCRIPTION HORIZONTAL SECTION INTERIOR CORNER

FACADE TYPE
92 MM STUD WALL

FRONTEK SYSTEM
HORIZONTAL CONFIGURATION

DRAWN BY BEATRIZ QUINTANA

FIRST DRAWN DATE 16/05/2018

REVIEWED BY

SCALE 1/20 SIZE A3

DRAWING NO. D107







92 MM STUD WALL INSTALLATION VERTICAL CONFIGURATION

Vertical Configuration stud WALL STANDARD MODULE

FOR INFORMATION

COPYRIGHT

These designs, details and/or specifications and the Copyright Therein, remain the property of

Frontek Australia.

and shall not be divulged in any form whatsoever without written permission of **Frontek Australia.**

All fixings sizes and types to be engineered by constructors

DRAWING DESCRIPTION STANDARD MODULE

FACADE TYPE
92 MM STUD WALL

FRONTEK SYSTEM
VERTICAL CONFIGURATION

DRAWN BY BEATRIZ QUINTANA

FIRST DRAWN DATE 16/05/2018

REVIEWED BY

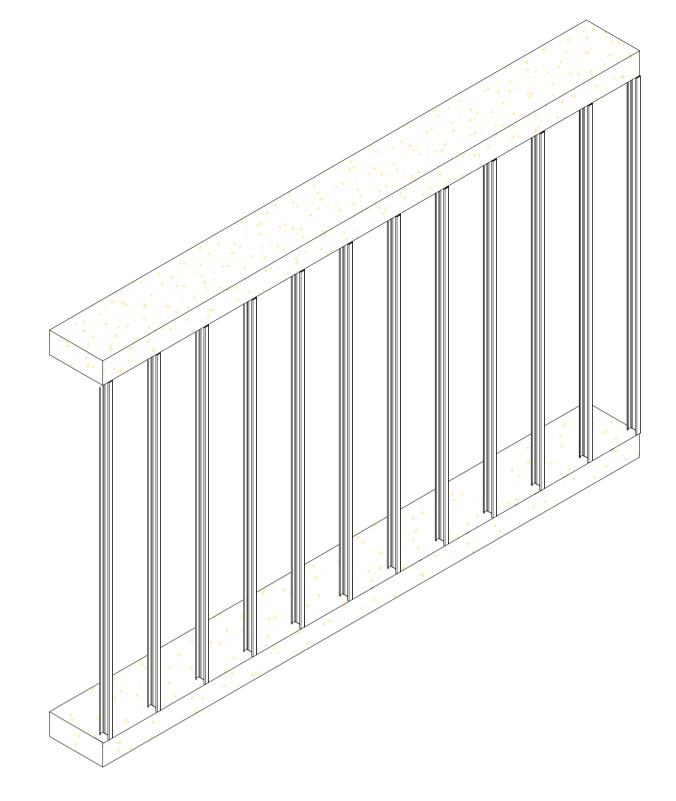
SCALE 1/150 SIZE A3

DRAWING NO. V100

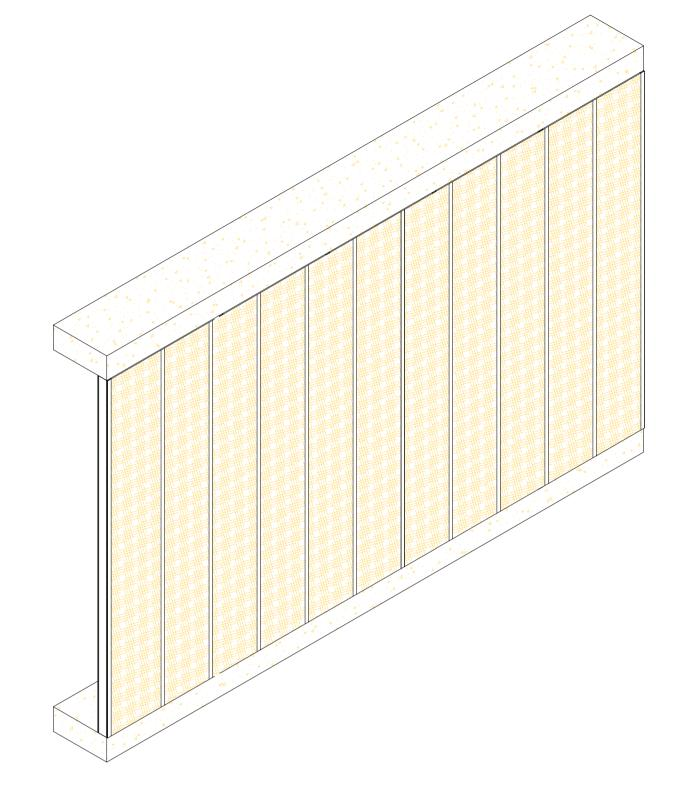


Vertical Configuration stud WALL

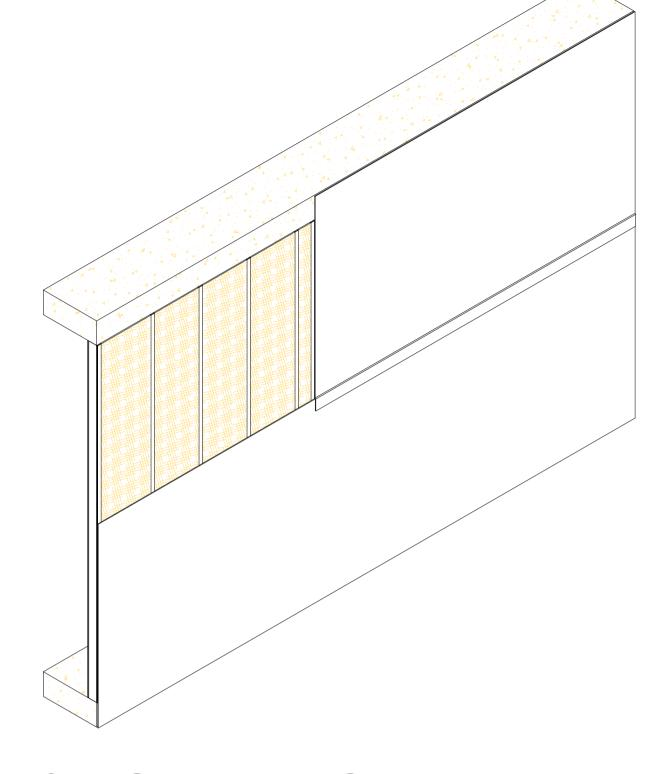
ASSEMBLING PROCESS



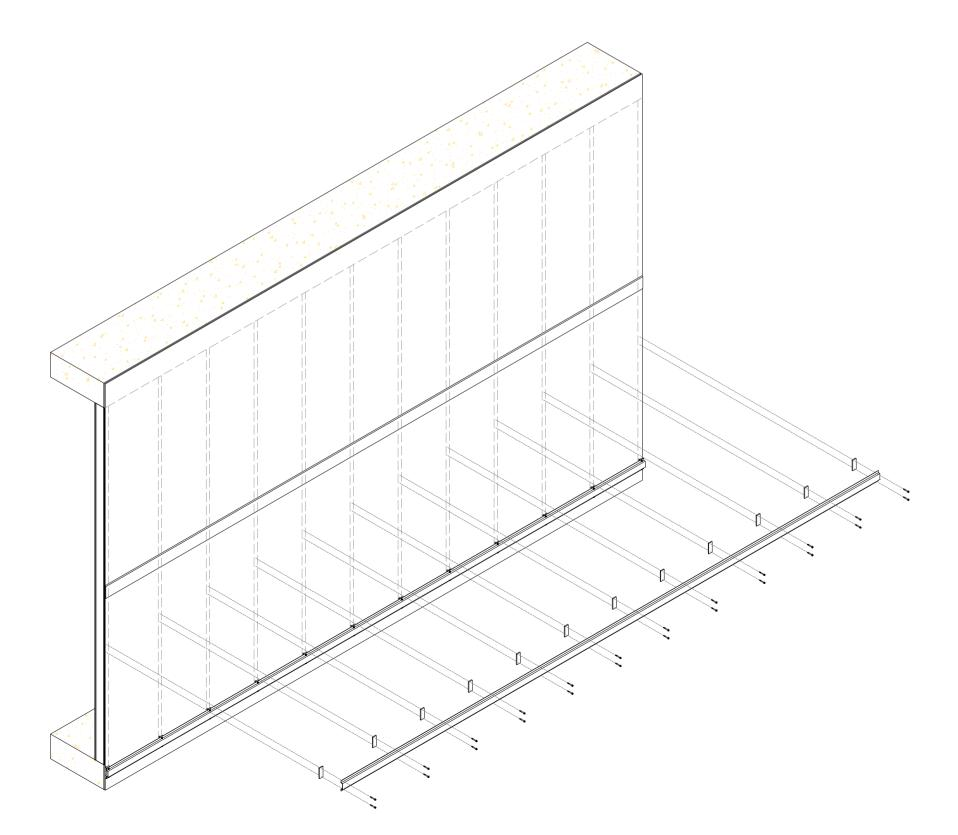
1. STUD WALL



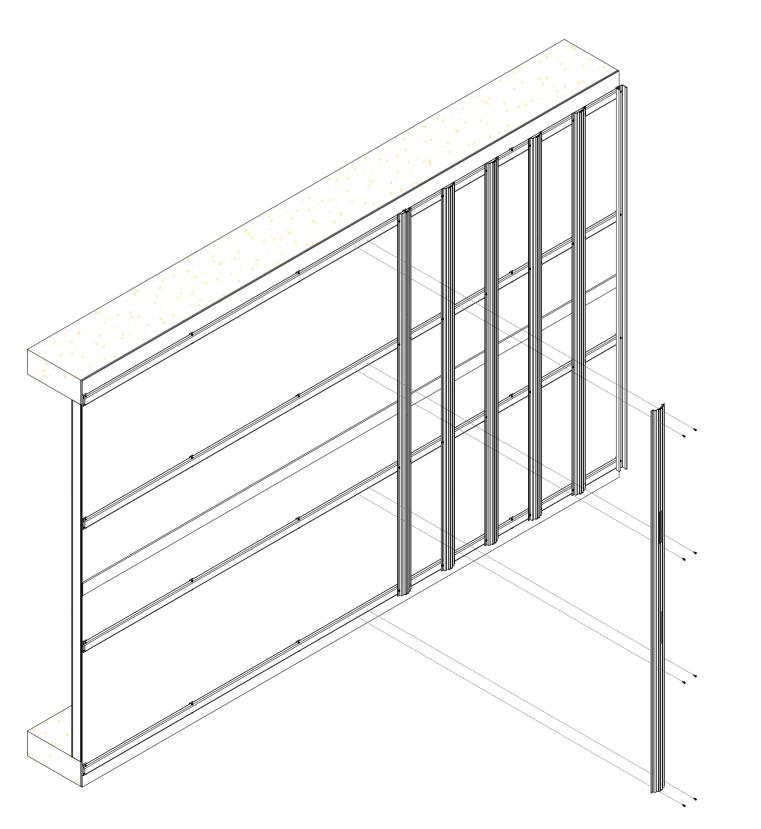
2. ENGINEREED BACKPAN



3. ENGINEREED BACKPAN



4. TOP HAT 15 MM GALVANIZED STEEL



5. FRONTEK FT03-01 [1] VERTICAL WALL HUNG/CEILING INSTALLATION RAIL

FOR INFORMATION

COPYRIGHT

These designs, details and/or specifications and the Copyright Therein, remain the property of

Frontek Australia.

and shall not be divulged in any form whatsoever without written permission of **Frontek Australia.**

All fixings sizes and types to be engineered by constructors

DRAWING DESCRIPTION

ASSEMBLING PROCESS

FACADE TYPE 92 MM STUD WALL

FRONTEK SYSTEM
VERTICAL CONFIGURATION

DRAWN BY

BEATRIZ QUINTANA

FIRST DRAWN DATE 16/05/2018

SIZE A3

REVIEWED BY

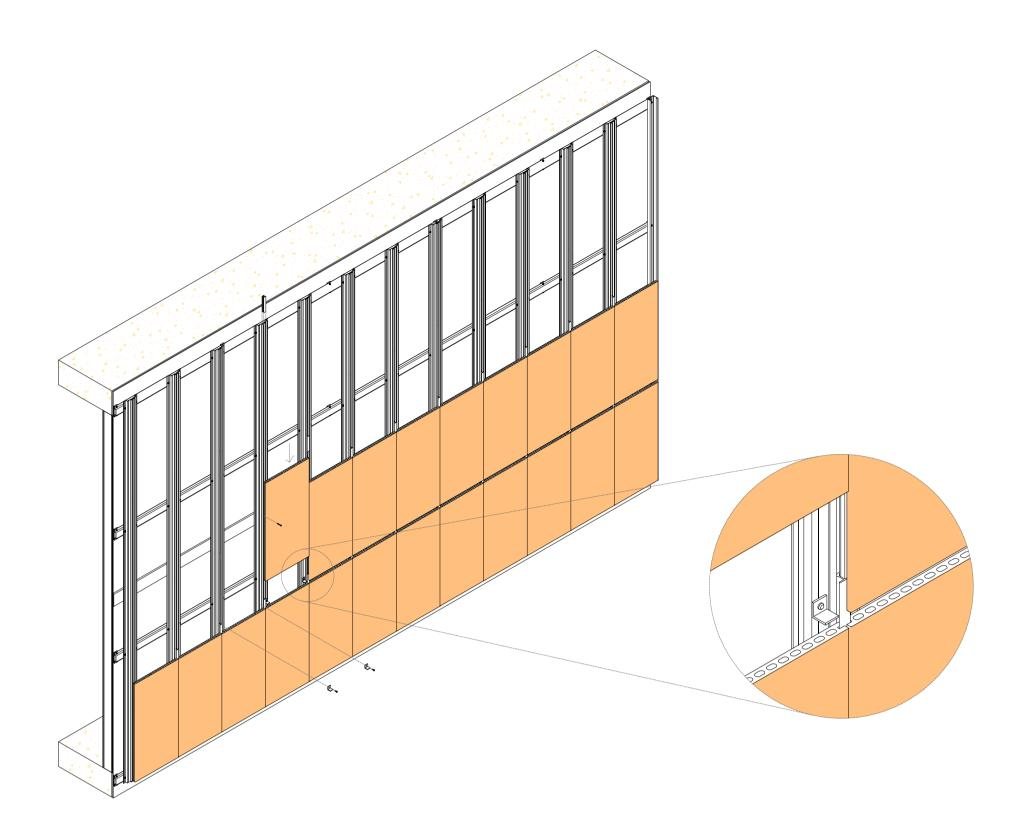
SCALE 1/20

DRAWING NO. V101

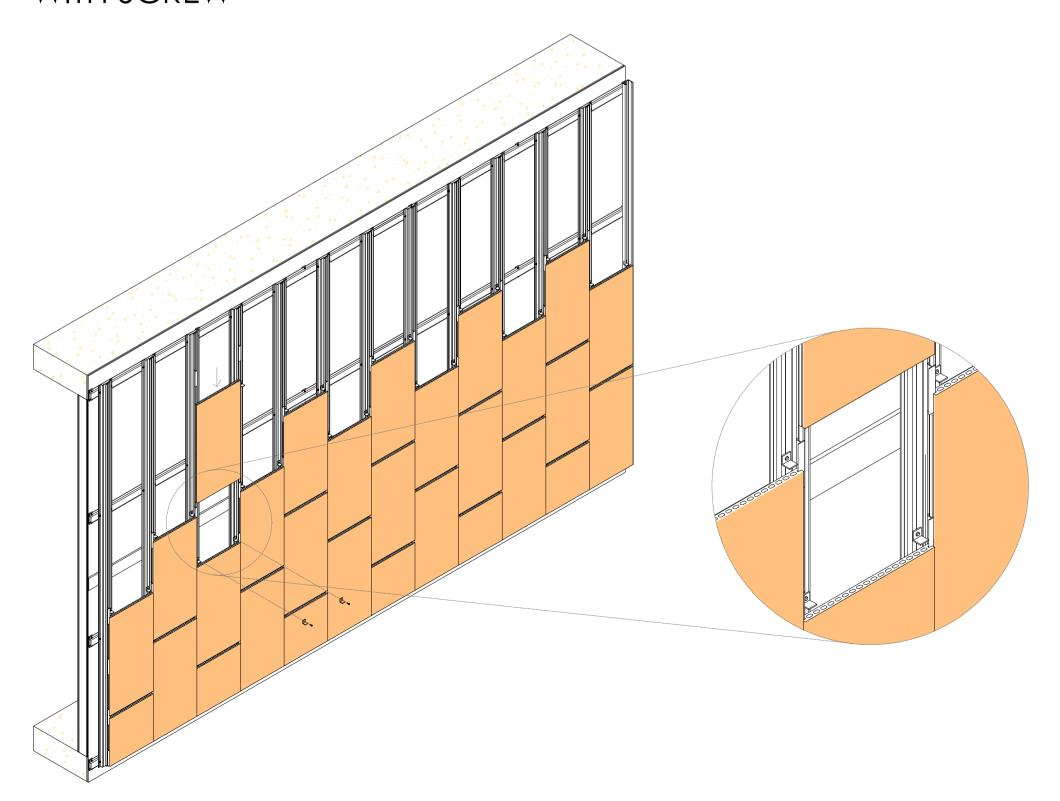


Vertical Configuration stud WALL

ASSEMBLING PROCESS



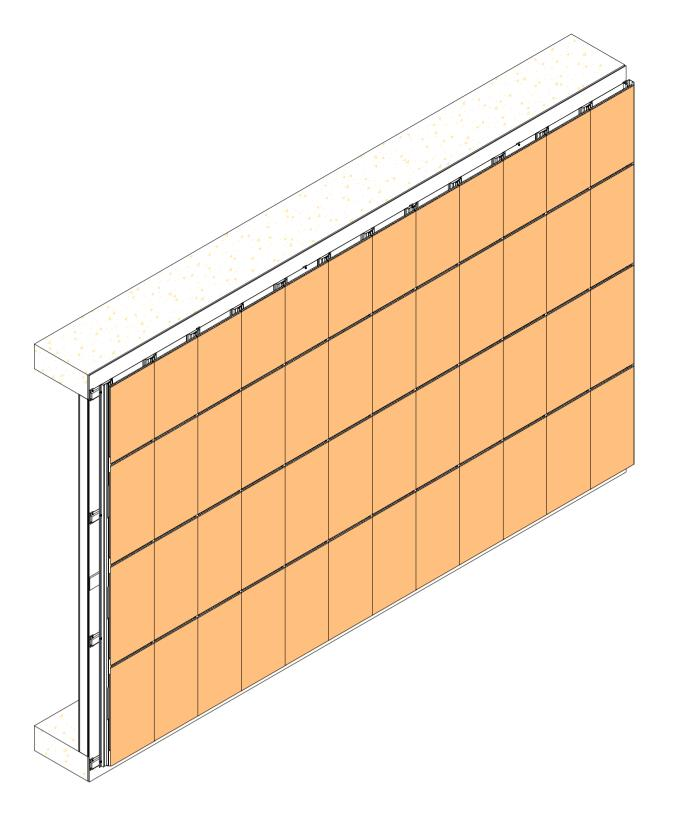
6A. VERTICAL NET PATTERN CONFIGURATION: FT01-01 [1] VERTICAL WALL HUNG/CEILING INSTALL. RAIL CLIP WITH SCREW



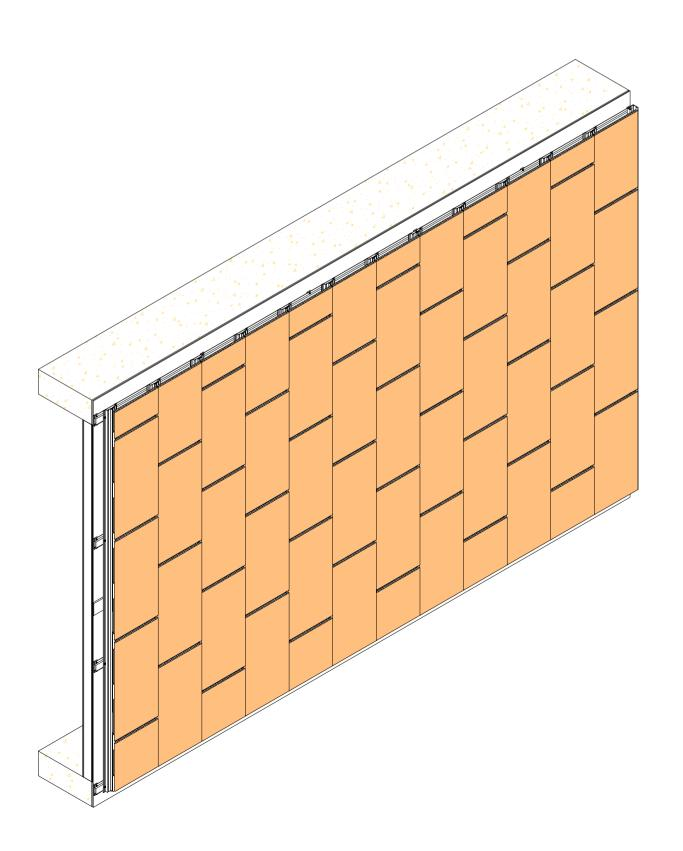
6B. VERTICAL BRICK PATTERN CONFIGURATION:

FT01-01 [1] VERTICAL WALL HUNG/CEILING INSTALL.

RAIL CLIP WITH SCREW



7A. VERTICAL NET PATTERN CONFIGURATION



7B. VERTICAL BRICK PATTERN CONFIGURATION

FOR INFORMATION

COPYRIGHT

These designs, details and/or specifications and the Copyright Therein, remain the property of

Frontek Australia.

and shall not be divulged in any form whatsoever without written permission of **Frontek Australia.**

All fixings sizes and types to be engineered by constructors

DRAWING DESCRIPTION

ASSEMBLING PROCESS

FACADE TYPE
92 MM STUD WALL

FRONTEK SYSTEM
VERTICAL CONFIGURATION

DRAWN BY BEATRIZ QUINTANA

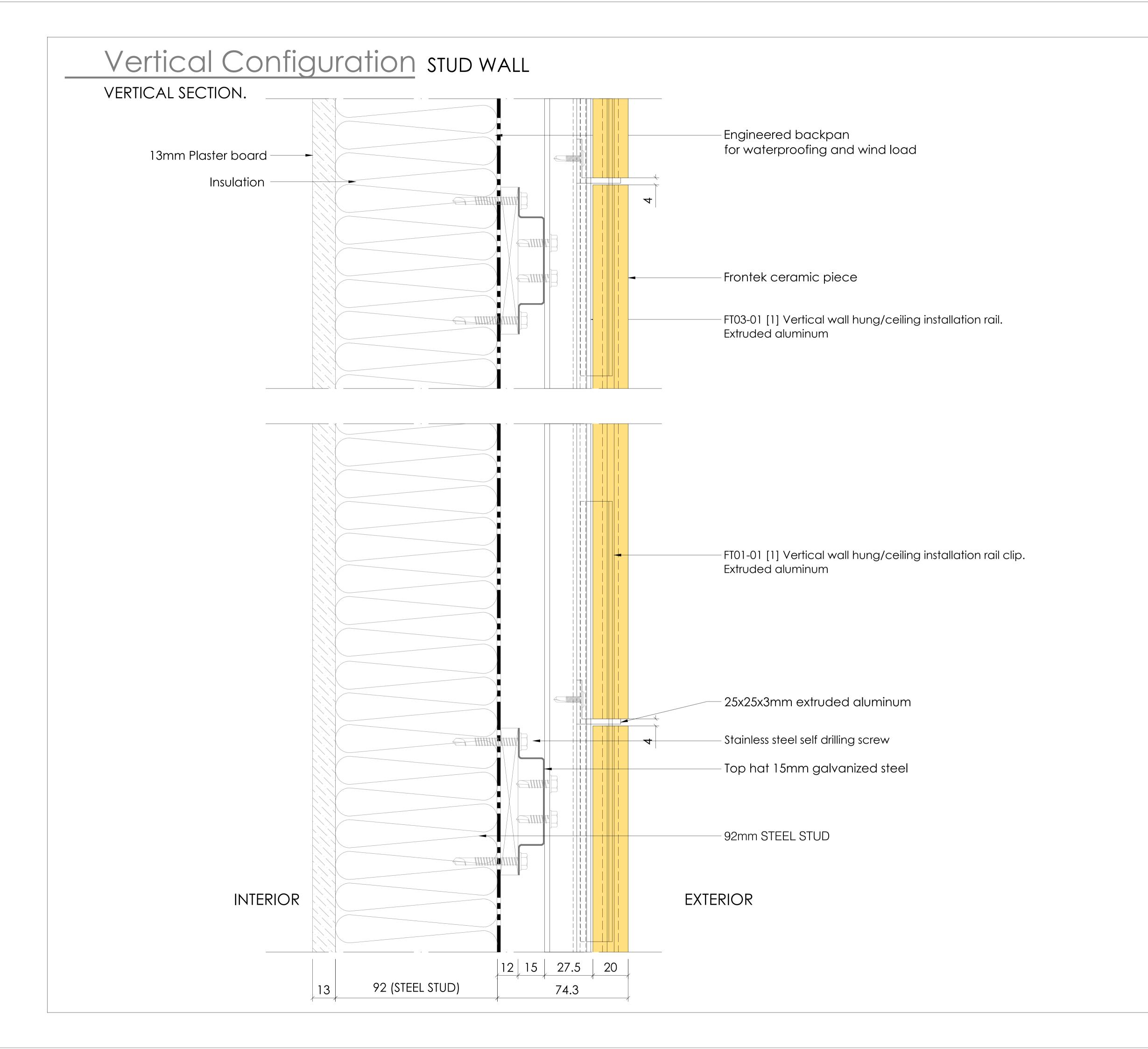
FIRST DRAWN DATE 16/05/2018

REVIEWED BY

SCALE 1/20 SIZE A3

DRAWING NO. V102





FOR INFORMATION

COPYRIGHT

These designs, details and/or specifications and the Copyright Therein, remain the property of

Frontek Australia.

and shall not be divulged in any form whatsoever without written permission of **Frontek Australia.**

All fixings sizes and types to be engineered by constructors

DRAWING DESCRIPTION VERTICAL SECTION

VERTICAL SECTION

FACADE TYPE
92 MM STUD WALL

FRONTEK SYSTEM VERTICAL CONFIGURATION

DRAWN BY

BEATRIZ QUINTANA

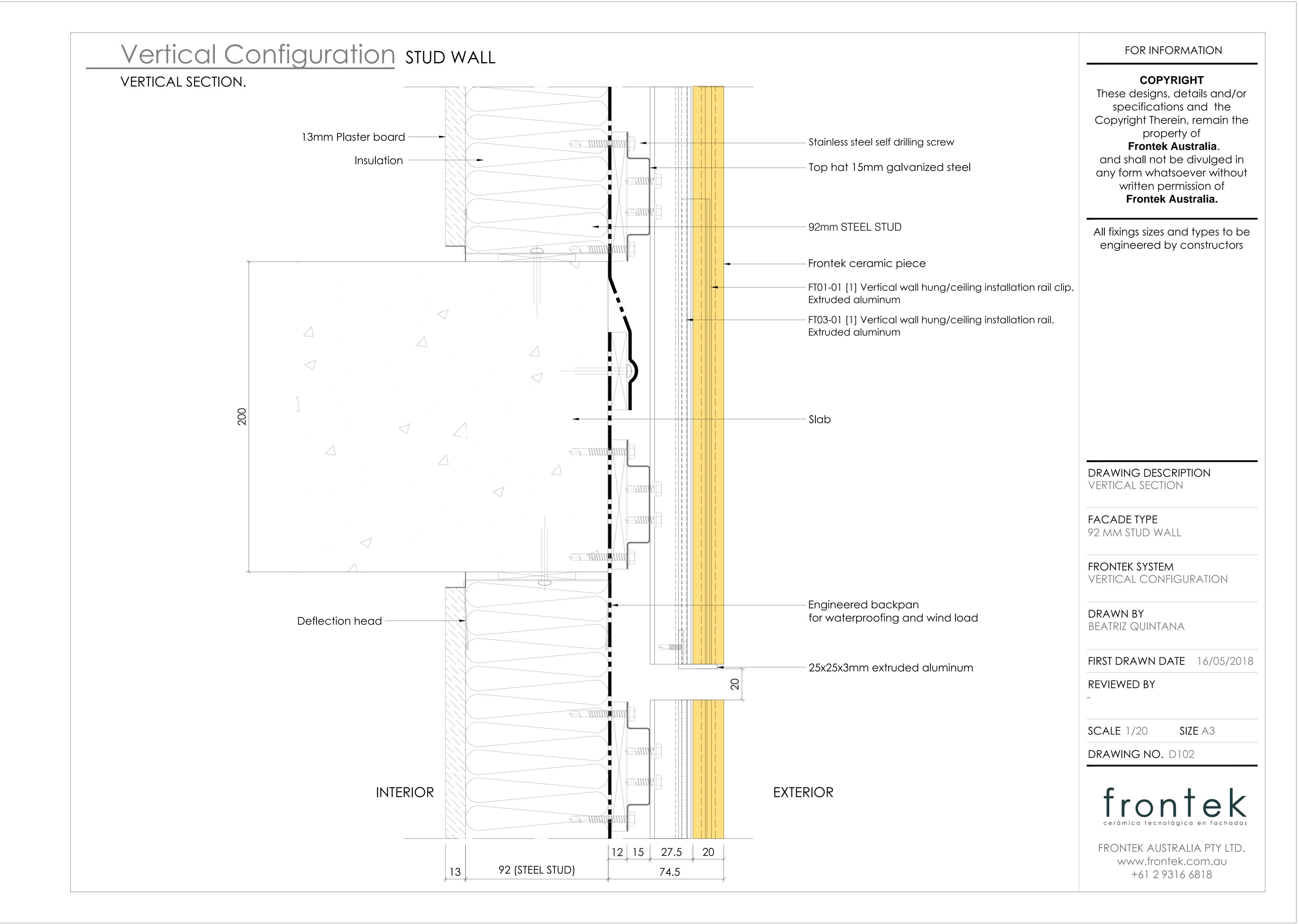
FIRST DRAWN DATE 16/05/2018

REVIEWED BY

SCALE 1/20 SIZE A3

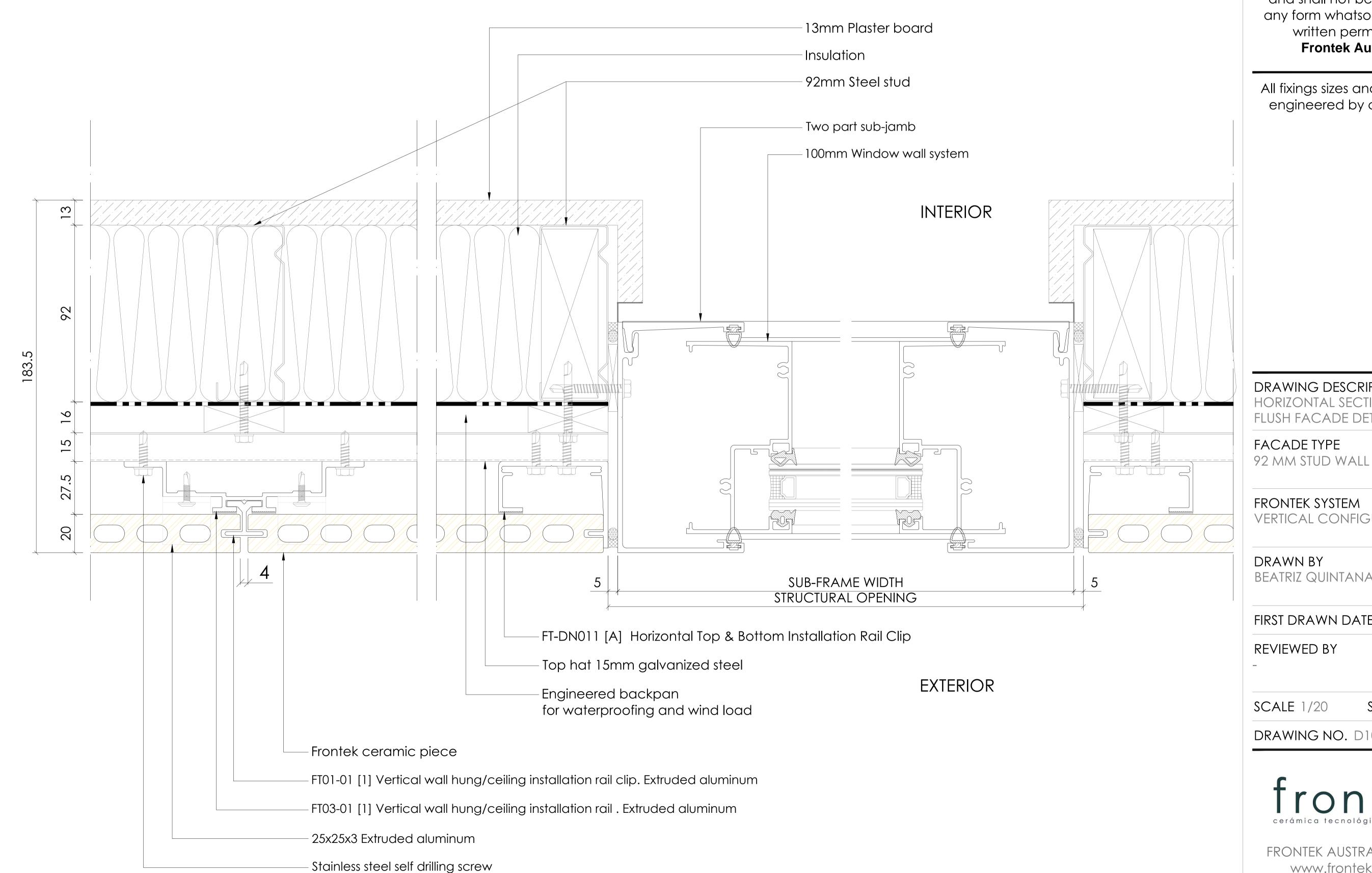
DRAWING NO. D101





Vertical Configuration stud WALL

HORIZONTAL SECTION. FLUSH FACADE DETAIL



FOR INFORMATION

COPYRIGHT

These designs, details and/or specifications and the Copyright Therein, remain the property of

Frontek Australia.

and shall not be divulged in any form whatsoever without written permission of Frontek Australia.

All fixings sizes and types to be engineered by constructors

DRAWING DESCRIPTION HORIZONTAL SECTION FLUSH FACADE DETAIL

FACADE TYPE

FRONTEK SYSTEM VERTICAL CONFIGURATION

DRAWN BY BEATRIZ QUINTANA

FIRST DRAWN DATE 16/05/2018

REVIEWED BY

SIZE A3 SCALE 1/20

DRAWING NO. D103



Vertical Configuration stud WALL HORIZONTAL SECTION. REVEAL FACADE DETAIL 13mm Plaster board - Insulation - 92mm Steel stud - Two part sub-jamb 100mm Window wall system INTERIOR \mathcal{C} REVEAL FACADE DETAIL FACADE TYPE 92 MM STUD WALL 10 10 FRONTEK SYSTEM VERTICAL CONFIGURATION DRAWN BY EXTERIOR BEATRIZ QUINTANA 50 50 FIRST DRAWN DATE 16/05/2018 -FT-DN011 [A] Horizontal Top & Bottom Installation Rail Clip REVIEWED BY - Top hat 15mm galvanized steel Engineered backpan SCALE 1/20 for waterproofing and wind load DRAWING NO. D104 Frontek ceramic piece - FT01-01 [1] Vertical wall hung/ceiling installation rail clip. Extruded aluminum - FT03-01 [1] Vertical wall hung/ceiling installation rail . Extruded aluminum 25x25x3 Extruded aluminum Stainless steel self drilling screw

FOR INFORMATION

COPYRIGHT

These designs, details and/or specifications and the Copyright Therein, remain the property of

Frontek Australia.

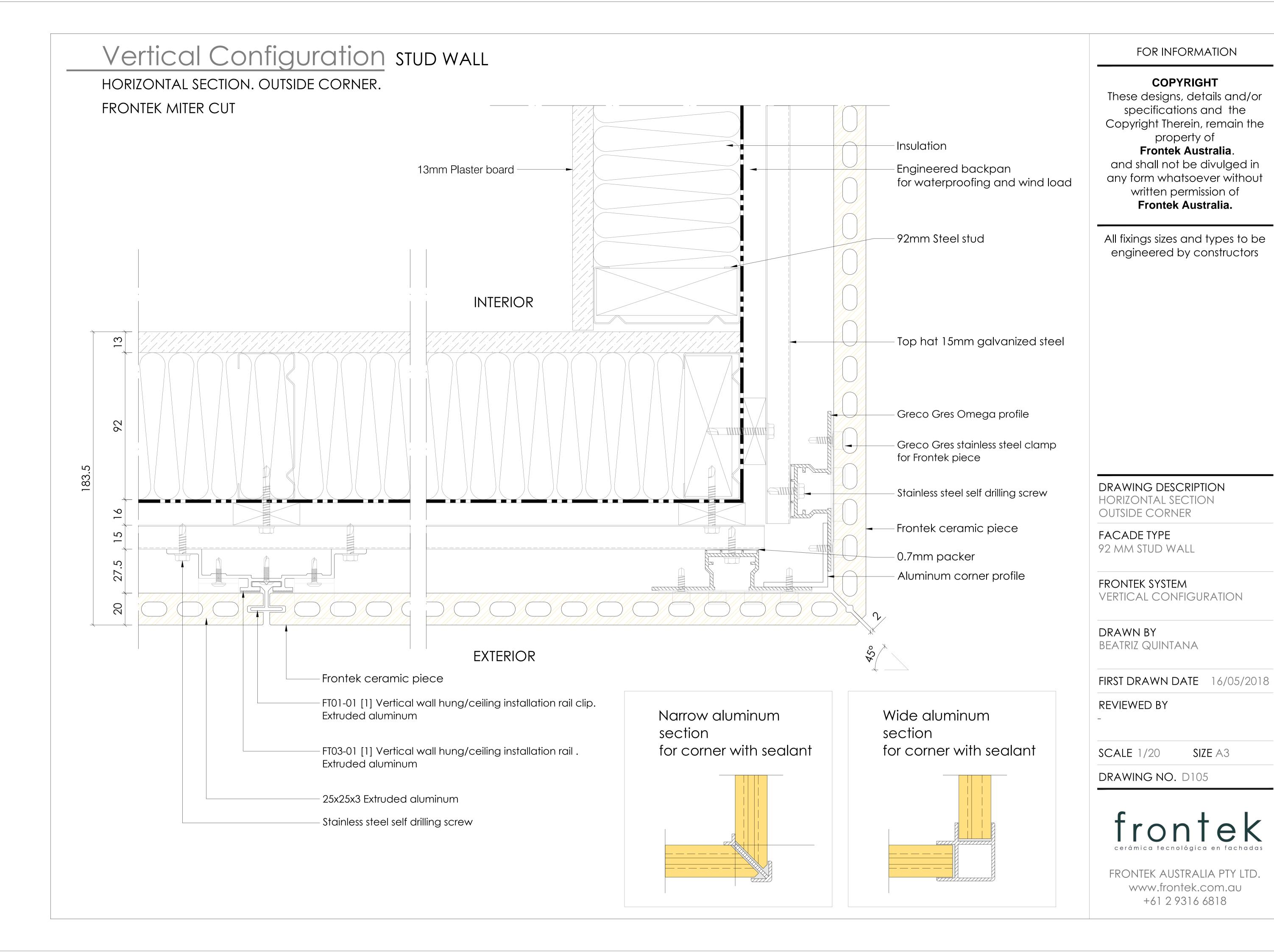
and shall not be divulged in any form whatsoever without written permission of Frontek Australia.

All fixings sizes and types to be engineered by constructors

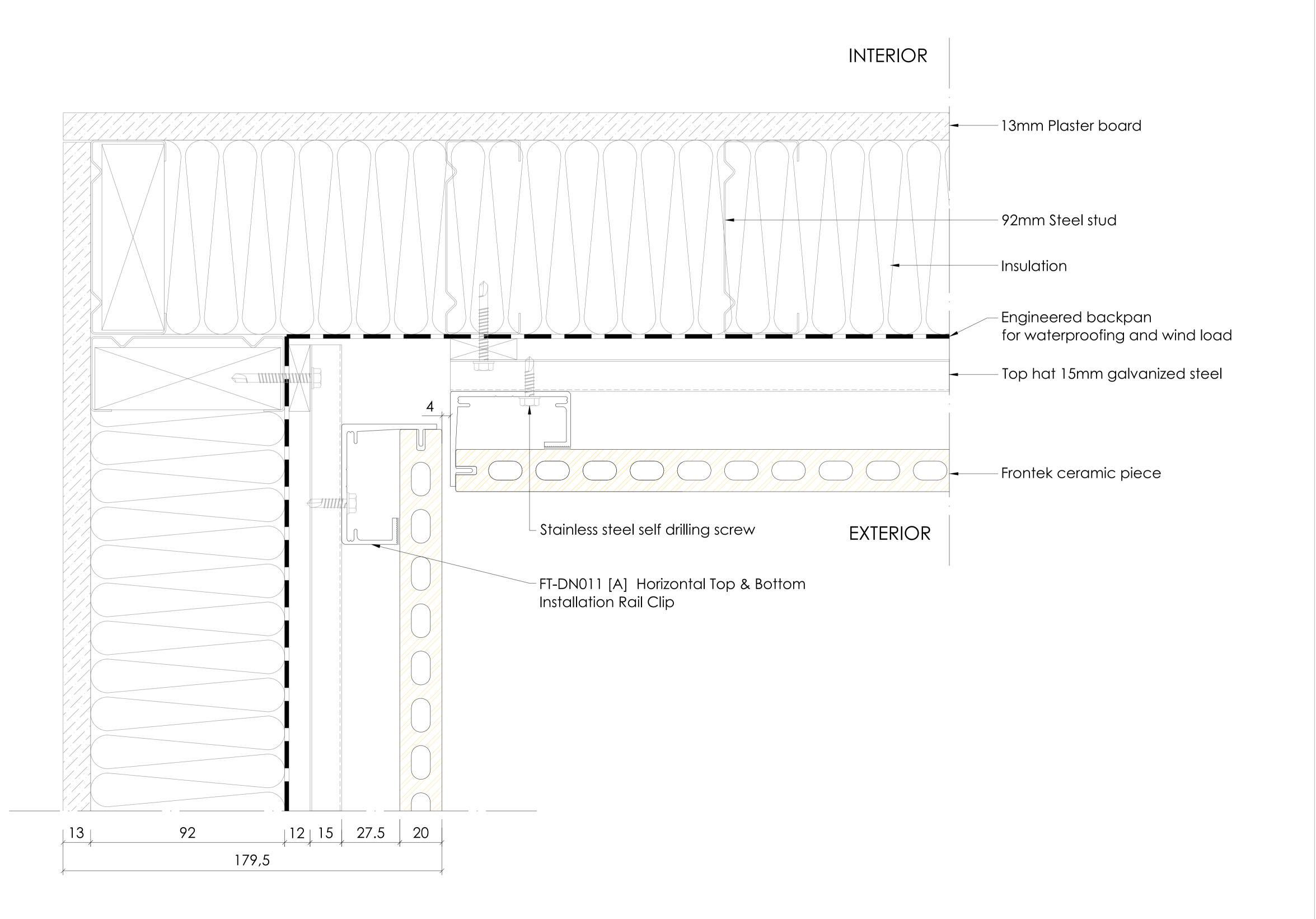
DRAWING DESCRIPTION HORIZONTAL SECTION

SIZE A3





HORIZONTAL SECTION. INTERIOR CORNER.



FOR INFORMATION

COPYRIGHT

These designs, details and/or specifications and the Copyright Therein, remain the property of

Frontek Australia.

and shall not be divulged in any form whatsoever without written permission of **Frontek Australia.**

All fixings sizes and types to be engineered by constructors

DRAWING DESCRIPTION HORIZONTAL SECTION

FACADE TYPE
92 MM STUD WALL

INTERIOR CORNER

FRONTEK SYSTEM
VERTICAL CONFIGURATION

DRAWN BY BEATRIZ QUINTANA

FIRST DRAWN DATE 16/05/2018

REVIEWED BY

SCALE 1/20 SIZE A3

DRAWING NO. D106







SOFFIT INSTALLATION

Ceiling 100 mm FOR INFORMATION SOFFIT INSTALLATION **COPYRIGHT** These designs, details and/or specifications and the Copyright Therein, remain the property of Frontek Australia. and shall not be divulged in any form whatsoever without written permission of Frontek Australia. All fixings sizes and types to be engineered by constructors Expansion anchor Expansion anchor Slab Slab DRAWING DESCRIPTION SECTIONS 2000000 - 2000000 - 2000000 FACADE TYPE 6.99 FRONTEK SYSTEM SOFFIT **%** DRAWN BY 1.2 BEATRIZ QUINTANA FIRST DRAWN DATE 14/05/2018 REVIEWED BY CW13-47 [1] - CW13-47 [1] 45 X 53 Square pipe 3 mm thck. - 45 X 53 Square pipe 3 mm thck. SCALE 1/20 SIZE A3 - Stainless steel self drilling screw Stainless steel self drilling screw DRAWING NO. D001 - FT01-01 [1] Vertical wall hung/ceiling installation rail clip FT01-01 [1] Vertical wall hung/ceiling installation rail clip. Extruded aluminum - FT03-02 [1] Vertical wall hung/ceiling installation rail FT03-02 [1] Vertical wall hung/ceiling installation rail. Extruded aluminum Frontek ceramic piece Frontek ceramic piece FRONTEK AUSTRALIA PTY LTD. LONGITUDINAL SECTION **CROSS SECTION** www.frontek.com.au +61 2 9316 6818

Ceiling 150 mm FOR INFORMATION SOFFIT INSTALLATION **COPYRIGHT** These designs, details and/or specifications and the Copyright Therein, remain the property of Frontek Australia. and shall not be divulged in any form whatsoever without written permission of Frontek Australia. Expansion anchor -Expansion anchor All fixings sizes and types to be Slab Slab engineered by constructors ±15 26.9 DRAWING DESCRIPTION SECTIONS 90 FACADE TYPE FRONTEK SYSTEM SOFFIT 1.9 DRAWN BY 1.2 BEATRIZ QUINTANA FIRST DRAWN DATE 14/05/2018 REVIEWED BY - CW13-47 [1] - CW13-47 [1] 90 X 53 Square pipe 3 mm thck. 90 X 53 Square pipe 3 mm thck. SIZE A3 SCALE 1/20 Stainless steel self drilling screw Stainless steel self drilling screw DRAWING NO. D002 FT01-01 [1] Vertical wall hung/ceiling FT01-01 [1] Vertical wall hung/ceiling installation rail clip. installation rail clip. Extruded aluminum Extruded aluminum FT03-02 [1] Vertical wall hung/ceiling installation rail. - FT03-02 [1] Vertical wall hung/ceiling installation rail. Extruded aluminum Extruded aluminum Frontek ceramic piece Frontek ceramic piece FRONTEK AUSTRALIA PTY LTD. LONGITUDINAL SECTION CROSS SECTION www.frontek.com.au +61 2 9316 6818