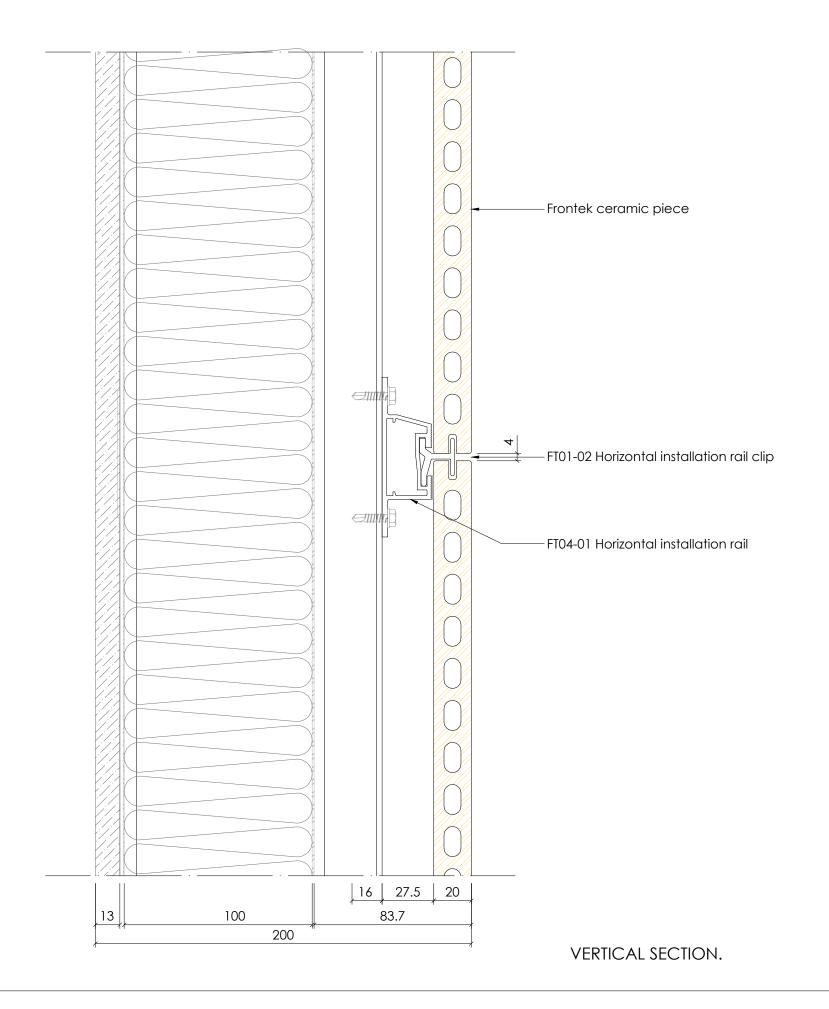


# WINDOW WALL INSTALLATION HORIZONTAL CONFIGURATION

# WINDOW WALL INSTALLATION



FOR INFORMATION

## COPYRIGHT

These designs, details and/or specifications and the Copyright Therein, remain the property of

## Frontek Australia.

and shall not be divulged in any form whatsoever without written permission of

Frontek Australia.

All fixings sizes and types to be engineered by constructors

DRAWING DESCRIPTION VERTICAL SECTION

FACADE TYPE

WINDOW WALL INSTALLATION

FRONTEK SYSTEM

HORIZONTAL CONFIGURATION

DRAWN BY

NURIA CASTRO

FIRST DRAWN DATE 14/05/2018

SIZE A3

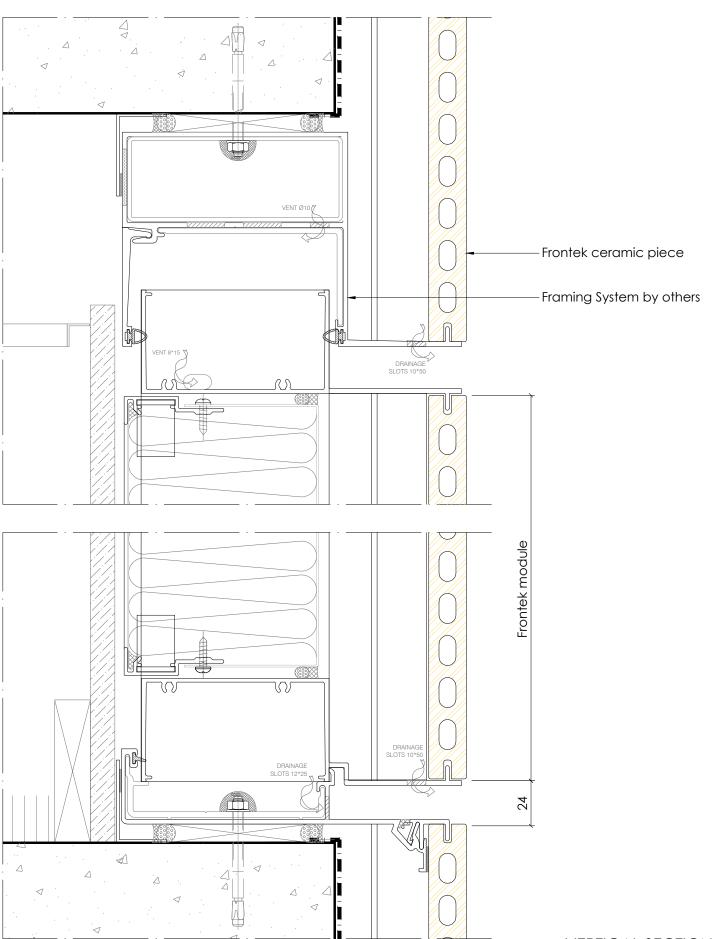
REVIEWED BY

SCALE 1/20

DRAWING NO. D001



# WINDOW WALL INSTALLATION



FOR INFORMATION

## COPYRIGHT

These designs, details and/or specifications and the Copyright Therein, remain the property of

## Frontek Australia.

and shall not be divulged in any form whatsoever without written permission of

Frontek Australia.

All fixings sizes and types to be engineered by constructors

## DRAWING DESCRIPTION

VERTICAL SECTION

## FACADE TYPE

WINDOW WALL INSTALLATION

#### FRONTEK SYSTEM

HORIZONTAL CONFIGURATION

## DRAWN BY

NURIA CASTRO

FIRST DRAWN DATE 14/05/2018

REVIEWED BY

SCALE 1/20

SIZE A3

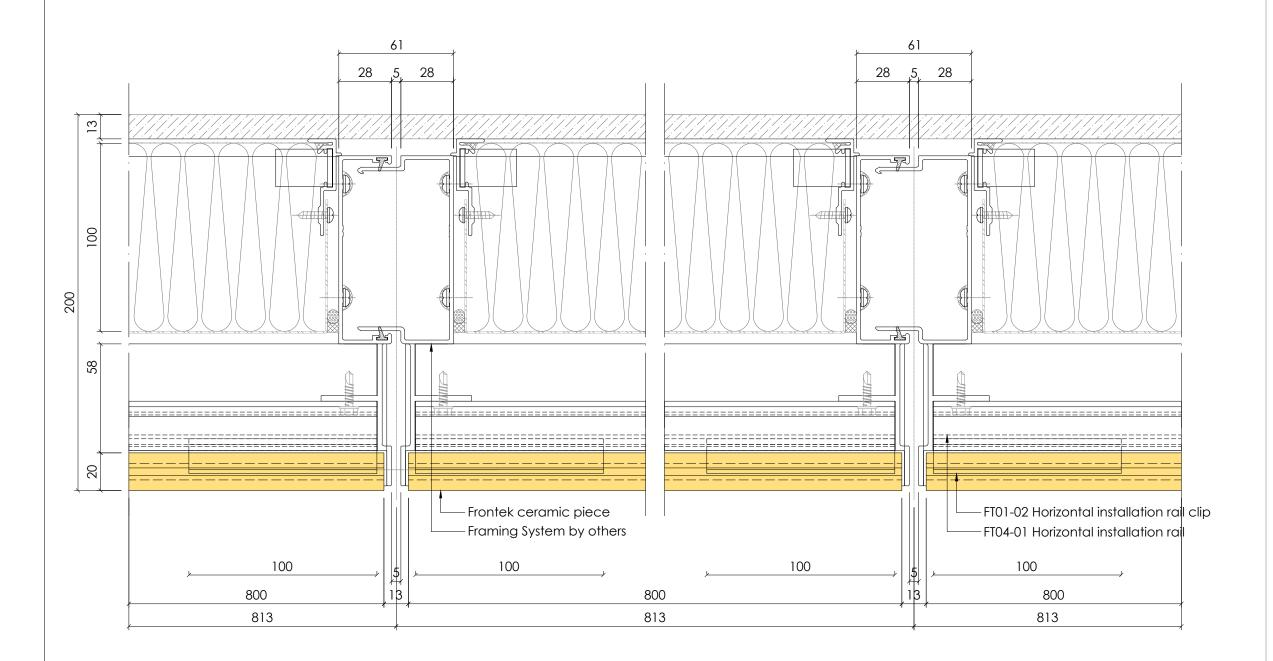
DRAWING NO. D002



FRONTEK AUSTRALIA PTY LTD. www.frontek.com.au +61 2 9316 6818

VERTICAL SECTION.

WINDOW WALL INSTALLATION



HORIZONTAL SECTION.

FOR INFORMATION

### COPYRIGHT

These designs, details and/or specifications and the Copyright Therein, remain the property of

### Frontek Australia.

and shall not be divulged in any form whatsoever without written permission of

Frontek Australia.

All fixings sizes and types to be engineered by constructors

# DRAWING DESCRIPTION HORIZONTAL SECTION

FACADE TYPE

WINDOW WALL INSTALLATION

FRONTEK SYSTEM

HORIZONTAL CONFIGURATION

DRAWN BY

NURIA CASTRO

FIRST DRAWN DATE 14/05/2018

REVIEWED BY

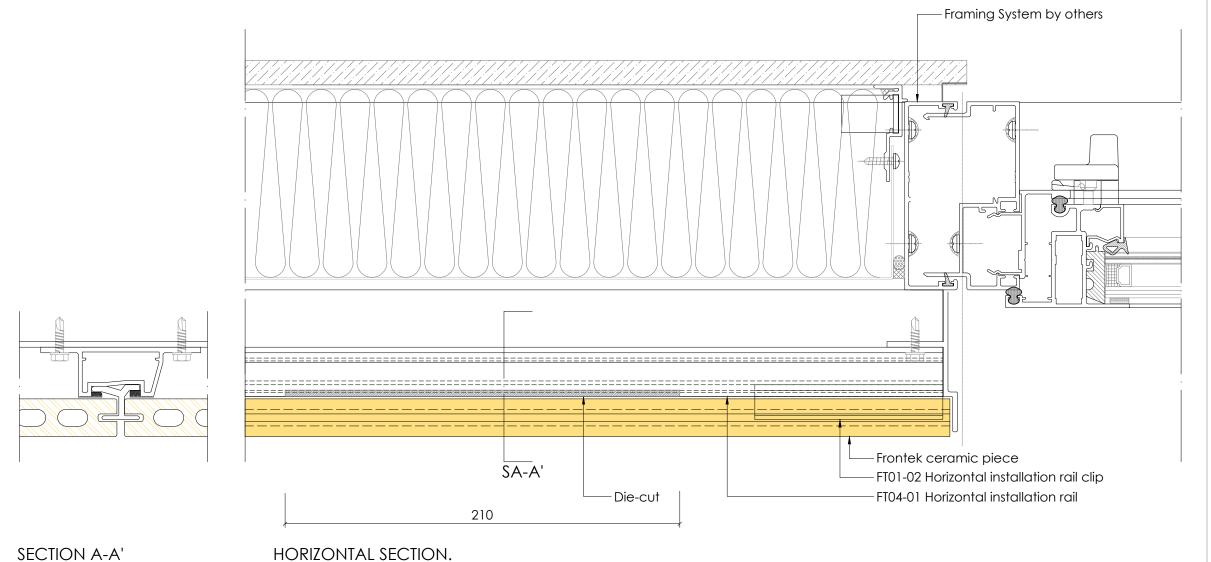
SCALE 1/20

SIZE A3

DRAWING NO. D003



WINDOW WALL INSTALLATION



FOR INFORMATION

### COPYRIGHT

These designs, details and/or specifications and the Copyright Therein, remain the property of

## Frontek Australia.

and shall not be divulged in any form whatsoever without written permission of

Frontek Australia.

All fixings sizes and types to be engineered by constructors

## DRAWING DESCRIPTION

HORIZONTAL SECTION

#### FACADE TYPE

WINDOW WALL INSTALLATION

#### FRONTEK SYSTEM

HORIZONTAL CONFIGURATION

## DRAWN BY

NURIA CASTRO

FIRST DRAWN DATE 14/05/2018

REVIEWED BY

SCALE 1/20

SIZE A3

DRAWING NO. D004

